

Central Lancashire Online Knowledge (CLoK)

Title	Oral and skin microbiome as potential tools in forensic field
Type	Article
URL	https://clok.uclan.ac.uk/48928/
DOI	https://doi.org/10.1016/j.fsigss.2022.09.024
Date	2022
Citation	Lovisolo, Flavia, Ogbanga, Nengi, Sguazzi, Giulia, Renò, Filippo, Migliario, Mario, Nelson, Andrew, Procopio, Noemi and Gino, Sarah (2022) Oral and skin microbiome as potential tools in forensic field. Forensic Science International: Genetics Supplement Series, 8. pp. 65-67. ISSN 1875-1768
Creators	Lovisolo, Flavia, Ogbanga, Nengi, Sguazzi, Giulia, Renò, Filippo, Migliario, Mario, Nelson, Andrew, Procopio, Noemi and Gino, Sarah

It is advisable to refer to the publisher's version if you intend to cite from the work. https://doi.org/10.1016/j.fsigss.2022.09.024

For information about Research at UCLan please go to http://www.uclan.ac.uk/research/

All outputs in CLoK are protected by Intellectual Property Rights law, including Copyright law. Copyright, IPR and Moral Rights for the works on this site are retained by the individual authors and/or other copyright owners. Terms and conditions for use of this material are defined in the http://clok.uclan.ac.uk/policies/

ORAL AND SKIN MICROBIOME AS POTENTIAL TOOLS IN FORENSIC FIELD FOR PERSONAL IDENTIFICATION

Flavia Lovisolo¹, Nengi Ogbanga², Giulia Sguazzi^{1,3}, Filippo Renò¹, Mario Migliario⁴, Andrew Nelson², Noemi Procopio^{2,5} and Sarah Gino¹

- ¹Department of Health Science, University of Piemonte Orientale, via Solaroli 17, 28100 Novara, Italy;
- ² Forensic Science Research Group, Faculty of Health and Life Sciences, Applied Sciences, Northumbria University, NE1 8ST, Newcastle Upon Tyne, UK;
- ³ CRIMEDIM Center for Research and Training in Disaster Medicine, Humanitarian Aid and Global Health, Università del Piemonte Orientale, Via Lanino, 1 28100 Novara, Italy;
- ⁴Department of Translational Medicine, University of Piemonte Orientale, via Solaroli 17, 28100 Novara, Italy; ⁵School of Natural Sciences, University of Central Lancashire, Preston PR1 2HE, UK.

Corresponding author: flavia.lovisolo@uniupo.it; Tel: +39 0321 660644; Postal address: Department of Health Science, University of Piemonte Orientale, via Solaroli 17, 28100 Novara, Italy

ABSTRACT

The interest in the analysis of the human microbiome for personal identification purposes is founded on the microbial diversity amongst individuals. The oral cavity hosts one of the most diverse and abundant microbial communities in the human body; the skin instead is a complex living ecosystem with unique microbial niches at different sites. Both skin and oral microbiomes are highly individual and relatively stable over time. As saliva and skin debris are often found at crime scenes, the analysis of their microbiome may represent a potential tool for personal identification. However, there are some gaps in knowledge on how factors such as age, sex, geographic origin, diet and pathologies can affect the composition of the microbiome.

The aim of this study is to improve the existing knowledge by examining oral and skin microbiomes from the same individuals and evaluating the variability between anatomical sites and individuals.

For this study, 50 individuals living in Italy donated oral swab samples and provided information regarding their diet, lifestyle, health status, antibiotic use, and other demographic data. Skin swabs from 11 of the 50 individuals were also analysed and compared to the oral swabs from the same donors. All analyses were done through metabarcoding of the 16S rRNA region of DNA extracted from the samples.

This research outlines the potential use of oral and skin microbiome signatures as added evidence in personal identification, providing useful investigative clues for future forensic caseworks.

Keywords: Microbiome, Metabarcoding, Forensic genetics, Next-generation sequencing, Personal identification

INTRODUCTION

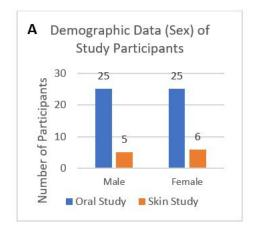
The oral microbiota hosts one of the most diverse and abundant microbial communities in the human body[1]. Like the oral cavity, the skin is a complex living ecosystem with unique niches that host several microbial communities at different sites[2]. Hence, both oral and skin microbiome can have important consequences for personal identification because they vary among individuals, are relatively stable over time and are easy to find from saliva and skin traces on the objects' surface of crime scenes[1,2]. For these reasons, the analysis of the microbiome find on crime scene may represent a potential tool for human identification or to provide investigative information about a person of interest[3,4]. However, there are gaps in knowledge

concerning factors (such as age, sex, geographical provenience, diet, etc.) affecting the oral and skin microbiome composition.

Thus, the aim of this study is to improve existing knowledge by the examination of oral and skin microbiome to differentiate among individuals.

MATERIAL STUDIED, METHODS, TECHNIQUES

For this study, 50 individuals of different sex living in Italy and aged between 20 and 70 years donated oral swab samples and provided information regarding their diet, lifestyle, health status, antibiotic use, and other demographic data. Skin swabs from 11 of the 50 individuals were also analysed and compared to the oral swabs from the same donors (Figure 1).



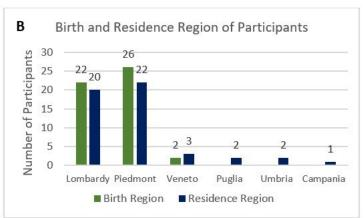


Figure 1. Demographic data of study participants. **(A)** Distribution of participants by sex; **(B)** Distribution of participants by birth and residence regions.

Total DNA was extracted using Microbial DNA extraction with QIAamp PowerFecal Pro DNA Kit (QIAGEN), DNA quantification has been performed with NanoDrop One Microvolume UV-Vis Spectrophotometer (ThermoFisher Scientific), Amplification and sequencing of the hypervariable region V4 of the 16 S ribosomal RNA gene using the Illumina Miseq Next Generation Sequencer (Illumina Inc.). Data analysis was carried out with QIIME 2 and R(ver 4.1.2)

RESULTS

The oral microbiome of the 50 participants in this study consisted of 20 Phyla which was dominated by *Firmicutes* (almost 45%) and *Proteobacteria* (almost 36 %). Overall, there was no significant difference in the alpha diversity of the oral samples among the groups in lifestyle habits assessed (*e.g.* Sex, Age, Birth Region, Residence Region, Smoking Habits, Alcohol-use, Antibiotic-Use). However, we observed trends in bacterial taxa abundance associated with Smoking Habits and Age.

As for the comparison between oral and skin microbiome, *Firmicutes* and *Proteobacteria* Phyla represented almost 80 % of the total bacterial population. Finally, diversity analysis comparing oral and skin microbiome of 11 participants showed a higher species richness and alpha diversity for the skin microbiome; Principal Coordinates Analysis confirmed the distinction between oral and skin bacterial microbiomes (Figure 2).

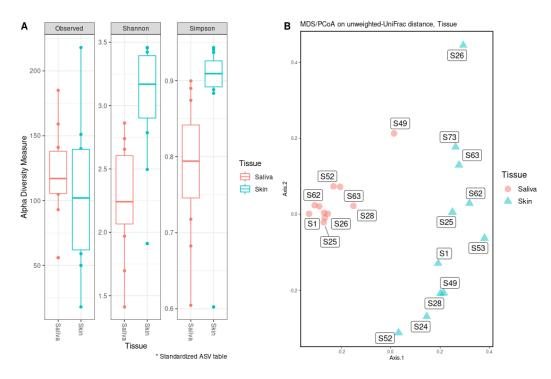


Figure2. Diversity analysis comparing oral and skin microbiome. **A)** Boxplot showing alpha diversity metrics; **B)** Principal component analysis plot of beta diversity.

DISCUSSION

We already proved the presence of a skin core microbiome [4], defined as taxa that was present in all samples. Our new results showed the presence of an oral core microbiome and the existence of microbial signatures associated with certain grouping conditions (Smoking Habits and Age). This has significant implications for forensic investigations for which the ability to differentiate amongst individuals is essential.

Moreover, the skin microbiome higher species richness and alpha diversity suggest that the skin signature may be more suited that oral one for human identification purposes.

CONCLUSION

This research outlines the potential use of oral microbiome signatures as additional evidence in forensic human identification, providing investigative information about the host donor. However, further research is necessary to deep investigate the observed trend in our results (*e.g.* expand the study with more samples and study how other external factors can affect the composition of oral and skin microbiome).

ACKNOWLEDGMENTS

This work was supported by UKRI through a Future Leaders Fellowship [MR/S032878/1] awarded to Noemi Procopio; and partially by the Università del Piemonte Orientale [FAR 2017] to Filippo Renò, Mario Migliario and Sarah Gino.

This study was conducted in the framework of the International PhD in Global Health, Humanitarian Aid, and Disaster Medicine organized by Università del Piemonte Orientale (UPO).

Moreover, a special thanks to Stefano Ghignone (CNR Turin) and Samuele Voyron (University of Turin).

CONFLICT OF INTEREST STATEMENT

The authors report no conflicts of interest.

REFERENCES

- [1] E. Ventura Spagnolo *et al.*, Forensic microbiology applications: A systematic review, Legal Medicine 36 (2019), 73–80.
- [2] S. L. Prescott *et al.*, The skin microbiome: impact of modern environments on skin ecology, barrier integrity, and systemic immune programming, World Allergy Organization Journal 10 (2017), 29.
- [3] G. D'Angiolella *et al.*, Trick or Treating in Forensics—The Challenge of the Saliva Microbiome: A Narrative Review, Microorganisms 8 (2020), 1501.
- [4] N. Procopio *et al.*, "Touch microbiome" as a potential tool for forensic investigation: A pilot study, Journal of Forensic and Legal Medicine 82 (2021), 102223.