

Central Lancashire Online Knowledge (CLoK)

Title	Moving stroke rehabilitation evidence into practice: a systematic review of randomized controlled trials
Туре	Article
URL	https://clok.uclan.ac.uk/28160/
DOI	https://doi.org/10.1177/0269215519847253
Date	2019
Citation	Bird, Marie-Louise, Miller, Tiev, Connell, Louise and Eng, Janice (2019) Moving stroke rehabilitation evidence into practice: a systematic review of randomized controlled trials. Clinical Rehabilitation, 33 (10). pp. 1586-1595. ISSN 0269-2155
Creators	Bird, Marie-Louise, Miller, Tiev, Connell, Louise and Eng, Janice

It is advisable to refer to the publisher's version if you intend to cite from the work. https://doi.org/10.1177/0269215519847253

For information about Research at UCLan please go to http://www.uclan.ac.uk/research/

All outputs in CLoK are protected by Intellectual Property Rights law, including Copyright law. Copyright, IPR and Moral Rights for the works on this site are retained by the individual authors and/or other copyright owners. Terms and conditions for use of this material are defined in the <u>http://clok.uclan.ac.uk/policies/</u> **Clinical Rehabilitation**

Clinical Rehabilitation

Moving stroke rehabilitation evidence into practice; a systematic review of randomised controlled trials

Journal:	Clinical Rehabilitation
Manuscript ID	CRE-2018-7705.R2
Manuscript Type:	Original Article
Date Submitted by the Author:	08-Apr-2019
Complete List of Authors:	Bird, Marie-Louise; University of British Columbia, Physical Therapy Miller, Tiev; Hong Kong Polytechnic University, Rehabilitation Sciences Connell, Louise; University of Nottingham, Division of Physiotherapy Education; Eng, Janice; University of British Columbia, Physical Therapy
Keywords:	clinician behavior, 'change in clinical practice', clinical practice guidelines, knowledge translation, Stroke

SCHOLARONE[™] Manuscripts

Objective

To investigate the effectiveness of interventions aimed at moving research evidence into stroke rehabilitation practice through changing the practice of clinicians.

Data sources

EMBASE, CINAHL, Cochrane and MEDLINE databases were searched from 1980 to April 2019. International trial registries and reference lists of included studies completed our search.

Review methods

Randomized controlled trials that involved interventions aiming to change the practice of clinicians working in stroke rehabilitation were included. Bias was evaluated using Revman to generate a risk of bias table. Evidence quality was evaluated using GRADE criteria.

Results

Sixteen trials were included (250 sites, 14,689 patients), evaluating a range of interventions including facilitation, audit and feedback, education, and reminders. Eleven studies included multicomponent interventions (using a combination of interventions). Four used educational interventions alone and one used electronic reminders. Risk of bias was generally low. Overall, the GRADE criteria indicated that this body of literature was low quality. This review found higher efficacy of trials which targeted fewer outcomes. Subgroup analysis indicated moderate level GRADE evidence (103 sites, 10,877 patients) that trials which included both site facilitation and tailoring for local factors were effective in changing clinical practice. The effect size of these varied (OR 1.63-4.9). Education interventions alone were not effective.

Conclusions: A large range of interventions are used to facilitate clinical practice change. Education is commonly used, but in isolation is not effective. Multicomponent interventions including facilitation and tailoring to local settings can change clinical practice and are more effective when targeting fewer changes.

Introduction

In stroke rehabilitation units, treatment delivered according to clinical guidelines leads to better recovery.¹ The impact of adhering to multiple clinical guidelines is additive, with positive impacts on both mortality and disability for people with stroke.² Hence, increasing the use of clinical guidelines will lead to improved patient outcomes.

Despite the availability of clinical guidelines, moving research evidence to clinical practice is limited and slow.^{3,4} Specifically within the area of stroke rehabilitation, adherence to clinical guidelines is poor.⁵ For example, guideline use is limited in occupational therapy.⁶ Physical therapists are reported to use guidelines less than fifty percent of the time.⁷ Changing clinician behaviour to use more guidelines is a complex issue.⁸ Personal (e.g., familiarity with the recommended treatments) and environmental factors (e.g., available time and space, support from management) contribute to this complexity.⁹

The lack of clinician uptake of guidelines has driven an evolving body of research that measures the effectiveness of strategies aimed at altering clinical practice behaviour and subsequently patient outcomes. These emerging intervention types, targeting clinicians, are often referred to as knowledge translation interventions. Knowledge translation has been defined as a dynamic and iterative process that includes the synthesis, dissemination, exchange and ethically-sound application of knowledge to improve health and health services.¹⁰

Traditionally education has been the most commonly used intervention in rehabilitation to support practice change.¹¹ However, more trials involving complex and multicomponent interventions are being undertaken and published. Multicomponent interventions use a bundle of different activities, with many using facilitators to initiate and maintain desired behaviour changes. Care pathways are another type of activity that aim to change practice. These are defined as complex interventions for the mutual decision-making and organisation of care processes for a well-defined group of patients during a well-defined period.¹²

Clinical Rehabilitation

To date, there has not been a review which systematically examines the type and complexity of knowledge translation interventions designed to improve the clinical application of evidence-based practice in stroke rehabilitation. The emergence of computer reminders and recently developed web-based supports also necessitates this current review. We aim to systematically evaluate the effectiveness of knowledge translation interventions targeting clinician practice changes in stroke rehabilitation to inform future implementation research and practice.

Methods

A literature search from 1980 to the current date (12th March 2019) using four electronic databases (EMBASE, CINAHL, Cochrane CENTRAL and MEDLINE) was conducted based on the domains of stroke and rehabilitation, knowledge translation intervention and modalities, outcomes and practice guidelines. The search strategy is presented in Appendix 1. The references and citations of the included studies were reviewed for additional relevant publications. Trial registries for ongoing studies in this area were searched, and five relevant studies located. Where recruitment was completed, the study authors were contacted to determine if publication was imminent. One author group with a published abstract provided more detail and is included in this review.

Two reviewers independently screened results using Covidence software.¹³ Conflicts in study allocation were resolved through discussion between reviewers. Full text articles were screened for inclusion using a standardized tool (Appendix 2). Studies were included if

- Participants were clinicians in stroke rehabilitation settings (rehabilitation was defined as any period after the patient was medically stable and still in care).
- Interventions were delivered with the intent to change clinical practice¹⁴
- Comparators were either no intervention or another intervention (e.g., a passive distribution of guidelines).

- Outcomes measured clinician practice behaviour change or patient outcomes but not organisational change.
 - They were peer reviewed articles of randomised control trials (RCTs).

Data were excluded if the study focused on acute medical management (e.g. thrombectomy or treatment in intensive care).

Data extracted included participant and setting characteristics, description of the knowledge translation interventions, theoretical frameworks, evaluation methods and findings. Where possible we described the interventions in line with recommendations from the Expert Recommendations for Implementing Change Checklist.¹⁵ Bias was evaluated, generating a risk of bias table in Revman software.¹⁶ Evidence quality was evaluated using GRADE criteria, evaluating risk of bias, inconsistency, indirectness, imprecision and publication bias.¹⁷ This review was prospectively registered on 19th March 2018 with PROPSPERO: CRD42018090998 and complies with the PRISMA criteria for reporting systematic reviews.

Results

The literature search yielded 1357 unique citations. Title and abstract screening removed 1279 citations. Seventy-eight full text articles were reviewed and seventeen papers describing sixteen studies are included.^{9, 18-33} The screening process is represented in the Figure 1. The SCORE-IT trial (Bayey²⁰ and Salbach⁹) reported different outcomes from the same trial and were combined.³⁴

Participants and study designs

Most studies included multiple professions or multidisciplinary teams and were clustered at the ward or hospital level (Table 1). Other interventions were directed at five single professions^{18,21, 22,26,28} and a team of physical therapists and occupational therapists.³² Thirteen trials were cluster randomised trials.

Interventions

Clinical Rehabilitation

Half of the studies were multicomponent interventions and three others described their intervention as a 'care pathway'. Four out of five single interventions involved educational training^{18, 21, 22, 26} and one used electronic reminders.²⁸ Site facilitators were commonly used and described in ten trials.^{22-25, 27, 29-31, 33, 34} There was considerable variety in facilitator training, length of intervention, settings and local tailoring. While six of the sixteen studies described an underlying theoretical approach to their intervention, these approaches were all different (Table 2).

Outcomes

Five studies focused solely on patient outcomes.^{19, 22, 29, 30,32} Seven studies focused on clinician outcomes only^{18, 23, 24, 26, 27, 31, 33} and four reported on both.^{21, 25, 28, 34} The type and number of outcomes varied considerably (range 1-21, mean 7.7); most studies investigated multiple outcomes. Eight studies evaluated practice change by measuring the use of clinical guidelines before and after intervention. Ten studies identified primary outcomes, with seven multidisciplinary cluster RCTs identifying between one and three primary outcomes.^{24, 29-34}

No significant change in clinician practice were reported from the four education interventions (1628 patients).^{18, 21, 22, 26} Electronic reminders used in general practice (311 patients) produced a large improvement in guideline use (OR 4.9) and reduction in mortality (OR 0.27). The care pathway interventions produced mixed results. One care pathway study with site facilitators and with intervention tailoring improved all care indicators (7/7) and most process indicators (12/14).²⁵ The other two care pathways did not involve tailoring of the intervention and consequently not find any significant results.^{19, 30}

Level of evidence

Overall, the body of the literature reporting the use of knowledge translation interventions to change clinician behaviour and practice was of low quality based on the GRADE criteria. Evidence was downgraded twice; once for inconsistency due to differences in enrolment and

outcomes populations (i.e., patients treated or health professionals) and once for indirectness due to large variations in intervention types. Most studies were unable to blind participants. Other biases were generally rated low (Figure 2); for example, imprecision was less of a concern and rated low as there were multiple large studies.

Subgroup analysis

A subgroup analysis of seven multidisciplinary and multicomponent trials that used facilitation as one component showed moderate GRADE level evidence indicating effectiveness in producing positive results in at least one primary outcome (data from five trials, 103 sites, 10 877 participants).^{24, 27, 29, 34} While the two other multicomponent multidisciplinary interventions with facilitators found no significant between group difference, improvements in both control and intervention groups were reported.^{23, 33}

Figure 1. Prisma flow chart of study screening

Figure 2. Risk of Bias of included studies

Discussion

Interventions that aim to change clinician behaviours vary in effectiveness. Trials that included an education intervention in isolation were not effective. Support for clinicians from site facilitators was frequently included in effective studies. Interventions that included an element of site-specific tailoring of the intervention (for example workshops to examine local barriers and ways to overcome them) were generally effective. Trials that identified primary outcomes or had a small number of outcomes appeared to have more positive results.

This is the first systematic review of knowledge translation interventions designed to change stroke rehabilitation clinician behaviours. We reported adherence to practice guidelines, protocols and any effect on patient outcomes where available. This review identified multiple

Clinical Rehabilitation

large studies with low levels of bias. Heterogeneity among interventions, comparators and outcome measures produced mixed results resulting in a low level of evidence overall.

This review identifies a couple of successful intervention components to improve rehabilitation guideline uptake; facilitation and tailoring of interventions for local settings. Facilitation is supported by data from nearly 11, 000 participants from over 100 sites, strengthening the importance of this finding in stroke rehabilitation. Our review supports previous research that advocates tailoring of guideline implementation in wider rehabilitation settings.³⁵ However, more research is still required to develop generalizable tailoring strategies.³⁶

Education in isolation was not found to be an effective implementation intervention for practice change. None of the four studies in this review reported a change in clinician practice or any patient outcomes. While education and training appear to be the standard intervention in frontline clinical practice,¹¹ we recommend that education be included with other components for promoting practice change. Stopping ineffective processes, like education interventions in isolation, may be one of the most powerful ways to move the area of clinical practice change forward.

While only one study used electronic reminders to increase adherence to medication guidelines, this intervention produced the largest effect size seen in this review. That study reported a five fold increase in guideline use and a 60% reduction in death rates compared to control.²⁸ The use of technology such as reminders in electronic medical records warrants future exploration.

A novel finding in this review is the higher efficacy of trials which targeted primary outcomes or fewer outcomes. This may reflect overall study quality or a focus of attention or be an element of successful implementation. Implementing a large number of practice changes concomitantly has been identified as problematic,⁹ and may justify the modest improvements seen in this review. Practice change typically requires multiple new behaviours to be

adopted, and the resource issues associated with such implementation is another known barrier.³⁷ To address this, targeting a few well-defined clinician behaviour changes may be one way of achieving effective results.

Synthesis of data identified in this review is limited by the large range of study designs, intervention targets and comparators, and outcomes. These limitations may contribute to the low quality of evidence rating and the observed differences in the size and direction of the results. A subgroup analysis was not pre-specified, and this may have introduced further bias.

A large range of interventions are used to facilitate clinical practice change. We were able to identify some strategies or intervention components that were included in effective trials Multicomponent interventions including facilitation and tailoring to local settings can change clinical practice and are more effective when targeting fewer changes. Education and training are commonly used, but in isolation these are not effective in producing practice change of clinicians working in stroke rehabilitation.

Clinical Messages

- Multicomponent multidisciplinary interventions that include site facilitation and consideration of local settings can change clinical practice.
- Education and training interventions should form part of multicomponent interventions and not be used in isolation.
- Implementing a small number of practice changes at a time produces more effective results.

Acknowledgements.

 Thanks to Katherine Miller, Librarian UBC for assistance with the search strategy and Alyssa Chen for updating the review. This work was supported by the Canadian Institutes of Health Research (FDN 143340) and Canada Research Chairs Program.

References

 Hubbard IJ, Harris D, Kilkenny MF, et al. Adherence to clinical guidelines improves patient outcomes in Australian audit of stroke rehabilitation practice. *Arch Phys Med Rehabil* 2012; 93: 965-971.

2. Urimubenshi G, Langhorne P, Cadilhac DA, et al. Association between patient outcomes and key performance indicators of stroke care quality: A systematic review and meta-analysis. *Euro Stroke J* 2017; 2: 287-307.

3. Bernhardsson S, Lynch E, Dizon JM, et al. Advancing evidence-based practice in physical therapy settings: multinational perspectives on implementation strategies and interventions. *Phys Ther* 2016; 97: 51-60.

4. Salbach NM, Guilcher SJ, Jaglal SB, et al. Determinants of research use in clinical decision making among physical therapists providing services post-stroke: a cross-sectional study. *Implement Sci* 2010; 5: 77.

5. Donnellan C, Sweetman S and Shelley E. Health professionals' adherence to stroke clinical guidelines: a review of the literature. *Health Policy* 2013; 111: 245-263.

6. Upton D, Stephens D, Williams B, et al. Occupational therapists' attitudes, knowledge, and implementation of evidence-based practice: a systematic review of published research. *Brit J Occ Ther* 2014; 77: 24-38.

 Bernhardsson S, Johansson K, Nilsen P, et al. Determinants of guideline use in primary care physical therapy: a cross-sectional survey of attitudes, knowledge, and behavior. *Phys Ther* 2014; 94: 343-354.

8. Mudge S, Hart A, Murugan S, et al. What influences the implementation of the New Zealand stroke guidelines for physiotherapists and occupational therapists? *Disabl Rehab* 2017; 39: 511-518.

Clinical Rehabilitation

9. Munce SEP, Graham ID, Salbach NM, et al. Perspectives of health care professionals on the facilitators and barriers to the implementation of a stroke rehabilitation guidelines cluster randomized controlled trial. *BMC Health Services Research* 2017; 17: 440. journal article. DOI: 10.1186/s12913-017-2389-7.

Canadian Institute of Health Research. <u>www.cihr-irsc.gc.ca/e/29418.html</u> (2016, accessed
 2nd November 2018).

11. Jones CA, Roop SC, Pohar SL, et al. Translating knowledge in rehabilitation: systematic review. *Phys Ther* 2015; 95: 663-677.

12. Vanhaecht K. The impact of clinical pathways on the organisation of care processes. 2007.

13. Covidence software Melbourne, Australia: Veritas Health Innovation. Available at

www.covidence.org.

14. Peirson L, Catallo C and Chera S. The Registry of Knowledge Translation Methods and Tools: a resource to support evidence-informed public health. *Int J Pub Health* 2013; 58: 493-500.

15. Perry CK, Damschroder LJ, Hemler JR, et al. Specifying and comparing implementation strategies across seven large implementation interventions: a practical application of theory. *Implement Sci* 2019; 14: 32.

RevMan. The Nordic Cochrane Centre; The Cochrane Collaboration. Review Manager.
 Version 5.3. Copenhagen: The Nordic Cochrane Centre; 2014

17. GRADEpro Guideline Development Tool [Software]. *McMaster University* 2015; 435.

18. Van Peppen R, Schuurmans M, Stutterheim E, et al. Promoting the use of outcome measures by an educational programme for physiotherapists in stroke rehabilitation: a pilot randomized controlled trial. *Clin Rehab* 2009; 23: 1005-1017.

Allen K, Hazelett S, Jarjoura D, et al. A Randomized Trial Testing the Superiority of a
 Postdischarge Care Management Model for Stroke Survivors. *J Stroke Cerebrovascr* 2009; 18: 443 452. DOI: <u>https://doi.org/10.1016/j.jstrokecerebrovasdis.2009.02.002</u>.

Clinical Rehabilitation

20. Bayley. Facilitated knowledge translation improved stroke rehabilitation outcomes: The SCORE-IT cluster randomized controlled trial. 2018.

Jones A, Carr EK, Newham DJ, et al. Positioning of Stroke Patients. *Stroke* 1998; 29: 16121617.

22. Jones A, Tilling K, Wilson-Barnett J, et al. Effect of recommended positioning on stroke outcome at six months: a randomized controlled trial. *Clin Rehab* 2005; 19: 138-145.

23. Lakshminarayan K, Borbas C, McLaughlin B, et al. A cluster-randomized trial to improve stroke care in hospitals. *Neurology* 2010; 74: 1634-1642.

24. Middleton S, McElduff P, Ward J, et al. Implementation of evidence-based treatment protocols to manage fever, hyperglycaemia, and swallowing dysfunction in acute stroke (QASC): a cluster randomised controlled trial. *Lancet* 2011; 378: 1699-1706.

25. Panella M, Marchisio S, Brambilla R, et al. A cluster randomized trial to assess the effect of clinical pathways for patients with stroke: results of the clinical pathways for effective and appropriate care study. *BMC medicine* 2012; 10: 71.

26. Pennington L, Roddam H, Burton C, et al. Promoting research use in speech and language therapy: a cluster randomized controlled trial to compare the clinical effectiveness and costs of two training strategies. *Clin Rehab* 2005; 19: 387-397.

27. Power M, Tyrrell PJ, Rudd AG, et al. Did a quality improvement collaborative make stroke care better? A cluster randomized trial. *Implement Sci* 2014; 9: 40.

28. Ranta A, Dovey S, Weatherall M, et al. Cluster randomized controlled trial of TIA electronic decision support in primary care. *Neurology* 2015; 84: 1545-1551.

29. Strasser DC, Falconer JA, Stevens AB, et al. Team training and stroke rehabilitation outcomes: a cluster randomized trial. *Arch Phys Med Rehabil* 2008; 89: 10-15.

30. Sulch D, Perez I, Melbourn A, et al. Randomized controlled trial of integrated (managed) care pathway for stroke rehabilitation. *Stroke* 2000; 31: 1929-1934.

31. Williams L, Daggett V, Slaven JE, et al. A cluster-randomised quality improvement study to improve two inpatient stroke quality indicators. *BMJ Qual Saf* 2015: bmjqs-2015-004188.

32. McCluskey A, Ada L, Kelly PJ, et al. A behavior change program to increase outings delivered during therapy to stroke survivors by community rehabilitation teams: The Out-and-About trial. *Int J Stroke* 2016; 11: 425-437.

33. Lynch EA, Cadilhac DA, Luker JA, et al. Education-only versus a multifaceted intervention for improving assessment of rehabilitation needs after stroke; a cluster randomised trial. *Implement Sci e* 2015; 11: 120.

34. ScoreIT. Combination of two papers by Bayley and Salbach. 2018.

35. Baker R, Camosso-Stefinovic J, Gillies C, et al. Tailored interventions to address determinants of practice. *Cochrane Database of Systematic Reviews* 2015.

ien

36. Powell BJ, Fernandez ME, Williams NJ, et al. Enhancing the Impact of Implementation Strategies in Healthcare: A Research Agenda. *Front Pub Health* 2019; 7: 3.

37. Purvis T, Moss K, Denisenko S, et al. Implementation of evidence-based stroke care:

enablers, barriers, and the role of facilitators. J Multidiscip Health 2014; 7: 389.

 Table 1. Study design, population, intervention type and outcomes of included studies.

Author and Study Design Location [Target]	Intervention Type and components	Multi- disciplinary (yes/no)	Outcome tool used (s)	Results	Outcome number and type
Allen, 2004 ¹⁹ RCT	Care Pathway	Yes		SMD(SE)	No
USA [Patient Outcomes].			Neuromotor function	-0.028(0.087)	primary
			Institution time/death,	-0.042(0.084)	Five
			Quality of life	-0.049(0.11)	Domains
			Risk Management	0.024(0.048)	
			Stroke Knowledge and lifestyle	0.26(0.070)*	
Bayley, 2018 ²⁰ Cluster RCT	Multicomponent:	Yes		OR (95%CI)	2 Primary
Canada	Site Facilitation		Primary Lower Limb - Mobility	1.63(1.23-2.17)*	Patient
[Patient Outcomes]	Tailoring via workshops		Primary Upper Limb - Box Block Test	1.69 (0.72-4.01)	outcome
	Reminder cards		Adherence to guidelines	ES (95% CI)&	
Salbach, 2017 ⁹ Cluster RCT	Booklets		Sit-to-stand	0.34 (0.17, 0.54)*	18
[Clinician Outcomes]			Lower Extremity Range of Motion	-0.22 (-0.41, -0.04)^	Clinician
(Guideline use)			Lower Extremity Brace	-0.02 (-0.21,0.16)	outcome
			Task Training (Leg)	-0.05 (-0.24,0.13)	
			Training sitting balance	-0.19 (-0.37, -0.01)^	
			Training standing balance	-0.25 (-0.43, -0.06)^	
			Lower Extremity FES	-0.05 (-0.24,0.13)	
			Walking Practice	0.38 (0.19, 0.56)*	
			Treadmill Walking	0.009 (-0.18,0.19)	
			Upper Extremity Range of Motion	0.10 (-0.08,0.29)	
			Upper Extremity Brace	0.09 (-0.09,0.28)	
			Task Training (Arm)	0.10 (-0.09, 0.28)	
			Reduce Hand Edema	-0.008 (-0.19,0.18)	
			Treatment Shoulder	0.13 (-0.05, 0.32)	
			Upper Extremity FES	0.02 (-0.16, 0.20)	
			Upper Extremity Education	0.09 (-0.10, 0.27)	

2	
3	
4	
5	
6	
7 8	
9	
10	
11	
12	
13 14	
14 15	
16	
17	
18	
19	
20	
21	
22	
23	
24	
25	
26 27	
27 28	
28 29	
30	
31	
32	
33	
34	
35	
36	
37	
38	
39	
40 41	
41 42	
42 43	
43 44	
45	
46	

Author and Study Design Location [Target]	Intervention Type and components	Multi- disciplinary (yes/no)	Outcome tool used (s)	Results	Outcome number and type
			Constraint Therapy	0.05 (-0.14,0.23)	
			Visual Imagery for Arm	0.09 (-0.10,0.27)	
Jones 1998 ²¹ RCT	Education	No		No between group	
United Kingdom			19 joint positions in patients	differences (presented	19 Patient
[Patient Outcomes]				as pre/post)	outcomes
[Clinician Outcome]				% difference	No
(Clinician knowledge)			Nurse stroke knowledge	10%	Primary
			Nurse positioning knowledge	3%	2 Clinician outcomes
Jones 2005 ²² Cluster RCT	Education	No		ES (95%CI) ^{&}	
United Kingdom			Rivermead Mobility Index	-0.03(-0.46, 0.41)	One
[Patient Outcomes]			Patient Positioning (6month)	0.2(-0.03, 0.43)	Primary
	Multicomponent:	Yes	Adherence to guidelines	OR (95% CI)	No
<u>Lakshminarayan 201023</u>	Site facilitation		Aspirin within 24 hours	1.4 (0.95–2.1)	Primary
Cluster RCT	Audit and feedback		Smoking cessation counselling	1.4 (0.79–2.4)	4 Clinician
USA	Tailoring through		Early mobilization	0.58 (0.33–1.04)	outcomes
[Clinician Outcomes] (Guideline use)	customized feedback		PT and OT within 48hours	0.98 (0.66–1.5)	
Lynch 2015 ³³ Cluster RCT	Multicomponent:	Yes	Adherence to guidelines	OR (95% CI)	One
Australia	Site facilitation		Assessment of rehabilitation needs	Intervention 4.13	Primary
[Clinician Outcomes]	Education			(2.54-6.71)	-
(Guideline use)	Audit and feedback			Control 3.41	
	Reminders			(1.99-5.84)	
	Tailoring via workshop				
McLusky 2016 ³² Cluster	Multicomponent:	Yes		Risk difference	One
RCTAustralia	Workshop with goal			4% (-9 – 17)	Primary
[Clinician and Patient	setting and education		Number of clients receiving 4 or more	0.5 (-0.4 – 1.4)	2
Outcomes]	Tailoring via feedback		outings/week during rehabilitation	0.5 (-1.8 – 2.8)	secondary

Page 15 of 34

Author and Study Design Location [Target]	Intervention Type and components	Multi- disciplinary (yes/no)	Outcome tool used (s)	Results	Outcome number and type
			Number of outings/week during		
			rehabilitation		
			Number of outings/week 6 months later		
Middleton 2011 ²⁴ Cluster RCT	Multicomponent:	Yes		ES (95% CI) ^{&}	One
Australia	Site facilitation		Modified Rankin>2 90 days	0.2 (0.06-0.31)*	Primary
	Education		Barthel index	0.2 0.06-0.07)	4 Patient
[Patient Outcomes]	Reminders		SF-36 physical	0.32(0.06-0.20)*	outcomes
	Tailoring via workshops		SF-36 Mental	0.05(-0.08-0.06)	
[Clinician Outcomes]			Length of stay	0.07(-0.06-0.06)	
(Guideline use)				Absolute difference	4 Clinician
			Adherence to guidelines	(95%CI)	outcomes
			Fever – mean temp	0.09(0.04-0.15)*	
			> ≥ one temp recorded 24hr	16.4%(8.3-24.6)*	
			Glucose mean 24hr	0.54(0.08-1.01)*	
			Swallow screen 24hr	29.2(22.0-36.4)*	
Panella 2012 ²⁵ Cluster RCT	Care Pathway	Yes		OR (95% CI)	No
Italy			30-day mortality after stroke	0.70 (0.35-1.37)#	Primary
[Patient Outcomes].			7-day mortality	0.42 (0.15-1.11)*#	6 Patient
			Hospital LOS	-	Outcomes
			Hospital readmission Institutionalization	-	
			after discharge	1.29(0.58-2.87)	
			Return to function	2.7(1.5-4.88)*	
			Complication rates	1.3(0.98-1.43)*	
			Adherence to guidelines	OR (95% CI)	21
			Provide information	1.16 (1.0824)*	Clinician
[Clinician Outcomes]			Use of Protocol	18.64 (8.14-44.31)*	Outcome
(Guideline use)			Use of CT/MRI>48hr	1.78 (0.58-5.61)	
			Aspirin <24 hr	1.73 (1.02-2.75)*	
			Swallow screen	15.3 (3.1-101)*	
			RP Assessment	10.44 (6.06-18.10)*	

1 2 3 4 5 6 7 8 9 10 11 12 13 14 15 16 17 18 9 20 21 22 23 24 25 26 27 28 29 20	
28 29 30	
31 32 33 34	
34 35 36 37 38	
39 40 41	
42 43 44	
45 46	

Author and Study Design Location [Target]	Intervention Type and components	Multi- disciplinary (yes/no)	Outcome tool used (s)	Results	Outcome number and type
			ECG <24hours	0.82 (0.35-1.94)	
			Continuous monitors 48hours	5.57 (3.21-9.73)*	
			Discharge assessment	1.82 (0.88-3.77)	
			Discharge plan	2.01 (1.26-3.21)*	
			Discharge sign plan	999 (137-20374)*	
			Discharge summary	3.90 (2.26-6.67)*	
			FIM at discharge-	30.4 (13.5-71.2)*	
			FIM at 3 months	45.6(11.2-205.6)*	
			Admit to stroke unit	7.24 (4.45-11.82)*	
			Stay in stroke unit	27.6 (8.1-104.1)*	
			Use of case manager	189(28-3698)*	
			Stroke Team	59.0 (13.6-360.4)*	
			Rehabilitation need assessment<48hours	20. (9.0-46.1)*	
			Discharge need assessment and plan	32.8 (15.1-73.8)*	
			Follow up at 3 months	28.0 (4.09-91.88)*	
Pennington 2005 ²⁶ Cluster	Education	No		Mean difference pre-	10
RCT				post	Clinician
United Kingdom			Adherence to guidelines	Group1 -1.72, Group 2	Outcomes
[Clinician Outcomes]				0.52	
(Guideline use)				Between group	
				difference	
			Implementation	0.29	
			Number new activities	2.19*	
			Number hours EBP activities	31.1	
			Change in Culture	0.43	
Power 2014 27 Cluster RCT	Multicomponent:	Yes	Rehabilitation Bundle	OR Ratio (95%CI)	No
[interrupted time series	Site facilitation		PT Assessment	1.6 (0.98, 2.6)	Primary
design]	Weekly sharing and		OT Assessment	1.06 (0.68, 1.67)	5 Clinician
United Kingdom	learning meetings		Mood Assessment	2.68 (1.69, 4.26)*	Outcomes
[Clinician Outcomes]	Web portal		Multidisciplinary Team Goals	5.43 (3.26, 9.05)*	

Page 17 of 34

Author and Study Design Location [Target]	Intervention Type and components	Multi- disciplinary (yes/no)	Outcome tool used (s)	Results	Outcome number and type
	Tailoring via feedback		>50% of stay in stroke unit	1.17 (0.8, 1.72)	
Ranta 2015 ²⁸ Cluster RCT	Electronic Reminders	No		OR Ratio (95%CI)	One
New Zealand			90-day stroke risk	0.27 (0.05–1.41)#	Primary
[Patient Outcomes]			TIA/Stroke 90 days	0.26 (0.56–0.85)*#	
[Clinician Outcomes]			Vascular event or death	0.27 (0.10–0.73)*#	
(Guideline use)			Treatment plan	3.44 (1.93–6.13)*	
					One
			Adherence to guidelines	4.56 (2.75–7.57)*	Primary
trasser 2008 ²⁹ Cluster RCT	Multicomponent:	Yes		Between group	Three
USA	Site facilitation			difference	Primary
[Patient Outcomes]	Education		(FIM Score gain>23%),	13.6%*	
	Audit and feedback		Community discharge	5.5%	
	Tailoring with feedback		Length of stay	3.0 days	
Sulch 2000 ³⁰ Cluster RCT	Care Pathway	Yes		ES (95%CI) ^{&}	One
United Kingdom			Length of stay	0.23 (-0.09-0.55)	Primary
[Patient Outcomes]			Death	0.37 (0.04-0.69)^	9
			PT input	0.08 (-0.24-0.40)	secondar
			OT input	0.07 (-0.68-0.82)	
n peppen 2009 ¹⁸ Pilot RCT	Education	No		pre/post I, pre/post C	One
Netherlands			Number of outcome measures used	15/13, 15/14	Primary
[Clinician Outcomes]				median (range)	
			self-reported use of outcomes	3(0-6)/6(1-7), 3(0-6),	One
				4(0-6)	secondary
illiams 2015 ³¹ Cluster RCT	Multicomponent:	Yes	Adherence to guidelines	OR (ratio)	Two
[with follow up]	Site facilitation		DVT prophylaxis	4.9*	Primary
USA	Education		Dysphagia screening	1.04	
[Clinician Outcomes]	Audit and feedback		Composite indicator	1.15	
(Guideline use)	Tailoring via barrier identification		Defect-free care	1.25	

1	
2	
3	
4	
5	
6	
/	
ð 0	
9 10	
11	
12	
13	
14	
15	
16	
17	
2 3 4 5 6 7 8 9 10 11 22 3 4 5 6 7 8 9 10 11 12 13 14 15 16 17 18 19 20 21 22 32 4 25 26 27 28 29 30 31 32 33 34 35 6 7 8 9 10 11 22 23 24 5 6 7 8 9 10 11 22 23 24 5 6 7 8 9 10 11 12 13 14 15 16 17 18 19 20 21 22 23 24 5 26 27 28 29 30 31 32 24 5 26 27 28 29 30 31 32 27 28 29 30 31 32 24 25 26 27 28 29 30 31 32 27 28 29 30 31 32 27 28 29 30 31 32 29 30 31 32 29 30 31 32 20 31 32 20 31 32 20 31 32 33 34 35 36 37 37 37 37 37 37 37 37 37 37 37 37 37	
19	
20	
21	
23	
24	
25	
26	
27	
28	
29	
30 21	
31	
32 33	
34	
35	
36	
37	
38	
39	
40	
41 42	
42 43	
43 44	
44	
46	

Author and Study Design Location [Target]	Intervention Type and components	Multi- disciplinary (yes/no)	Outcome tool used (s)	Results	Outcome number and type
^A Significant difference betw ^{&} ES calculated from pre-po	positive result for the interv	ervention). control). vention	I=Intervention, C=Control MultiD=Multidis practice. FES – Functional Electrical Stimula Measure, Primary outcome(s) bolded	ation, FIM – Functional	ce-based

 Table 2 Description of intervention setting, study size, theoretical framework, content of intervention and comparator, and contextualisation.

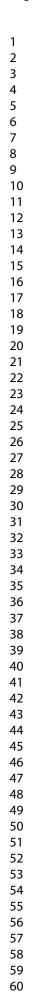
CommunityActions: Nurses performed assessment within 1-week of discharge and an Interdisciplinary post stroke consultation team developed individual care plan. Interdisciplinary post stroke education and intervention protocols for stroke(multidisciplinary care plan).Bayley, 201828Knowledge to and Salbach, Action Cycle(I) 10 sites, 159 patientsActors: Two local facilitators pars ste, one nurse and one strategies for clinical pratice change. Training of actors: a 2-day face-to-face workshop Dose of Facilitation: 4 hours per week over a 16-month period Resources provided Booklets and reminder cards of treatment protocols.Yes.Jones, 199821Not described(I) 30 nurses, 23 patientsActors: Nurses pose of Facilitation: 4 hours per week over a 16-month period Resources provided Booklets and reminder cards of treatment protocols.Usual care.Jones, 199821Not described(I) 30 nurses, 23 patientsActors: Nurses Actions: Education session Resources: Workbook. patientsUsual care.Jones, 200522Not described(I) 9 stroke units, s2 patientsActors: Murses Actions: Education session Dose: One day face-to-face workshop Resources: Workbook, opinion leadersUsual care.Lakshminaraya n 2010 ⁷³ Not described(I) 9 hospitalsActors: Multidisciplinary team and hospital managers Actions: Site facilitation, audit and written feedback, Resources: opinion leadersAudit and written feedback, of baseline performance.	Author and Setting	Theoretical Framework	Participants (n)	Intervention Condition	Control Condition	Contextuali- zation
education and intervention protocols for strokeBayley, 2018 ²⁰ and Salbach, Action Cycle(I) 10 sites, 169 patientsActors: Two local facilitators per site, one nurse and one therapistResources. Booklet without treatment protocols, a book and a 2- hour DVD on measurement of strokeYes.Sub-Acute Hospital(C) 10 sites, 143 patientsActors: Two local facilitators per site, one nurse and one 	-	Not described		Actions: Nurses performed assessment within 1-week of		Nil
and Salbach, 20179Action Cycle patientspatientstherapist Actions: Facilitatiors ran local workshops on 'barriers' and strategies for clinical practice change. Training of actors: a 2-day face-to-face workshop Dose of Facilitation: 4 hours per week over a 16-month period Resources provided: Booklets and reminder cards of treatment protocols.Resources. Booklet without treatment protocols, a book and a 2-hour DVD on measurement of stroke outcomes. Clinicians could join a list serve to ask questions and share experiencesJones, 1998 ²¹ HospitalNot described(I) 30 nurses, 23 patientsActors: Nurses Dose: Two 2-hour face-to-face training sessions Resources: Workbook. Dose: Two 2-hour face-to-face workshop treatment protocols.Usual care.Jones, 2005 ²² HospitalNot described(I) 5 stroke units, 52 patientsActors: Nurses Dose: One day face-to-face workshop Resources: Workbook, opinion leadersUsual care.Lakshminaraya n 2010 ²³ Not described(I) 9 hospitalsActors: Multidisciplinary team and hospital managers Actions: Site facilitation, audit and written feedback, Resources: opinion leadersAudit and written feedback of baseline performance.Cust			4	team developed individual care plan. Training: Standard		
20179Actions: Facilitators ran local workshops on 'barriers' and strategies for clinical practice change. Training of actors: a 2-day face-to-face workshop Dose of Facilitation: 4 hours per week over a 16-month period Resources provided: Booklets and reminder cards of treatment protocols.treatment protocols, a book and a 2- hour DVD on measurement of stroke outcomes. Clinical scould join a list serve to ask questions and share experiencesJones, 199821 HospitalNot described (I) 30 nurses, 23 patients(I) 30 nurses, 23 patientsActors: Nurses Dose: Two 2-hour face-to-face training sessions Resources: Workbook.Usual care.Jones, 200522 HospitalNot described (I) 5 Stroke units, 52 patients(I) 5 Stroke units, 52 patientsActors: Nurses Dose: One day face-to-face workshop Resources: Workbook, opinion leadersUsual care.Lakshminaraya n 201023Not described (I) 9 hospitals(I) 9 hospitalsActors: Multidisciplinary team and hospital managers Actions: Site facilitation, audit and written feedback, Resources: opinion leadersAudit and written feedback of baseline performance.Cust feedback	Bayley, 2018 ²⁰	Knowledge to	(I) 10 sites, 169	Actors: Two local facilitators per site, one nurse and one		Yes. Barrier
Sub-Acute Hospital(C) 10 sites, 143 patientsstrategies for clinical practice change. Training of actors: a 2-day face-to-face workshop Dose of Facilitation: 4 hours per week over a 16-month period Resources provided: Booklets and reminder cards of treatment protocols.and a 2-hour DVD on measurement of stroke outcomes. Clinicians could join a list serve to ask questions and share experiencesJones, 199821 HospitalNot described (I) 30 nurses, 23 patients(I) 30 nurses, 23 patientsActors: Nurses Dose: Two 2-hour face-to-face training sessions Resources: Workbook.Usual care.Jones, 200522 HospitalNot described (I) 5 Stroke units, 52 patients(I) 5 Stroke units, S2 patientsActors: Nurses Actions: Education session Dose: One day face-to-face workshop Resources: Workbook, opinion leadersUsual care.Lakshminaraya n 201023 Hospital(I) 9 hospitalsActors: Multidisciplinary team and hospital managers Actions: Site facilitation, audit and written feedback, Resources: opinion leadersAudit and written feedback of baseline performance.Cust		Action Cycle	patients	·		identificatio
HospitalpatientsTraining of actors: a 2-day face-to-face workshop Dose of Facilitation: 4 hours per week over a 16-month periodmeasurement of stroke outcomes. Clinicians could join a list serve to ask questions and share experiencesJones, 199821Not described(I) 30 nurses, 23 patientsActors: Nurses Dose: Two 2-hour face-to-face training sessions Resources: Workbook.Usual care.Jones, 200522Not described(I) 5 Stroke units, 68 patientsActors: Nurses Dose: Two 2-hour face-to-face training sessions Resources: Workbook.Usual care.Jones, 200522Not described(I) 5 Stroke units, 68 patientsActors: Nurses Dose: Two 2-hour face-to-face workshop Resources: Workbook, opinion leadersUsual care.Jones, 200522Not described(I) 9 hospitalsActors: Multidisciplinary team and hospital managers Actions: Site facilitation, audit and written feedback, HospitalAudit and written feedback of baseline performance.Cust paseline performance.			(C) 10 sites, 143		•	
Dose of Facilitation: 4 hours per week over a 16-month period Resources provided: Booklets and reminder cards of treatment protocols.outcomes. Clinicians could join a list serve to ask questions and share experiencesJones, 199821 HospitalNot described (I) 30 nurses, 23 patients(I) 30 nurses, 23 patientsActors: Nurses Dose: Two 2-hour face-to-face training sessions Resources: Workbook.Usual care.Jones, 200522 HospitalNot described (I) 5 Stroke units, 68 patientsActors: Nurses Actors: Education session Dose: One day face-to-face workshop Resources: Workbook, opinion leadersUsual care.Lakshminaraya n 201023 HospitalNot described (I) 9 hospitals(I) 9 hospitalsActors: Multidisciplinary team and hospital managers Actions: Site facilitation, audit and written feedback, Resources: opinion leadersAudit and written feedback, of baseline performance.Cust fee			patients			
Jones, 1998 ²¹ Not described (I) 30 nurses, 23 patients Actors: Nurses Actions: Lectures Dose: Two 2-hour face-to-face training sessions Resources: Workbook. Usual care. Jones, 2005 ²² Not described (I) 5 Stroke units, 68 patients Actors: Nurses Dose: Two 2-hour face-to-face training sessions Resources: Workbook. Usual care. Jones, 2005 ²² Not described (I) 5 Stroke units, 68 patients Actors: Nurses Dose: Two 2-hour face-to-face workshop Resources: Workbook, opinion leaders Usual care. Lakshminaraya Not described (I) 9 hospitals Actors: Multidisciplinary team and hospital managers Actions: Site facilitation, audit and written feedback, Hospital Audit and written feedback of baseline performance. Cust fee	·				outcomes. Clinicians could join	
Jones, 1998 ²¹ HospitalNot described atients(I) 30 nurses, 23 patientsActors: Nurses Actions: Lectures Dose: Two 2-hour face-to-face training sessions Resources: Workbook. patientsUsual care.Jones, 2005 ²² HospitalNot described(I) 5 Stroke units, 68 patientsActors: Nurses Resources: Workbook. Dose: Two 2-hour face-to-face training session Resources: Workbook. Dose: One day face-to-face workshop Resources: Workbook, opinion leadersUsual care.Lakshminaraya n 2010 ²³ HospitalNot described(I) 9 hospitalsActors: Multidisciplinary team and hospital managers Actions: Site facilitation, audit and written feedback, Resources: opinion leadersAudit and written feedback of baseline performance.Cust fee				period		
HospitalpatientsActions: Lectures Dose: Two 2-hour face-to-face training sessions Resources: Workbook.Jones, 200522Not described(I) 5 Stroke units, 68 patientsActors: Nurses Actions: Education session Dose: One day face-to-face workshop Resources: Workbook, opinion leadersUsual care.Lakshminaraya n 201023 HospitalNot described(I) 9 hospitalsActors: Multidisciplinary team and hospital managers Actions: Site facilitation, audit and written feedback, Resources: opinion leadersAudit and written feedback of baseline performance.Cust fee fee					and share experiences	
Dose: Two 2-hour face-to-face training sessions Resources: Workbook.Jones, 200522 HospitalNot described(I) 5 Stroke units, 68 patientsActors: Nurses Actions: Education session Dose: One day face-to-face workshop Resources: Workbook, opinion leadersUsual care.Lakshminaraya n 201023 HospitalNot described(I) 9 hospitalsActors: Multidisciplinary team and hospital managers Actions: Site facilitation, audit and written feedback, Resources: opinion leadersAudit and written feedback, baseline performance.Cust fee fee Resources: opinion leaders	Jones, 1998 ²¹	Not described	(I) 30 nurses, 23	Actors: Nurses	Usual care.	Nil
(C) 29 nurses, 15 patientsResources: Workbook.Jones, 200522 HospitalNot described 68 patients(I) 5 Stroke units, 68 patientsActors: Nurses Actions: Education session Dose: One day face-to-face workshop Resources: Workbook, opinion leaders 52 patientsUsual care.Lakshminaraya n 201023 HospitalNot described(I) 9 hospitalsActors: Multidisciplinary team and hospital managers Actions: Site facilitation, audit and written feedback, Resources: opinion leadersAudit and written feedback, of baseline performance.Cust fee	Hospital		patients	Actions: Lectures		
Jones, 200522 HospitalNot described(I) 5 Stroke units, 68 patientsActors: Nurses Actions: Education session Dose: One day face-to-face workshop Resources: Workbook, opinion leadersUsual care.Lakshminaraya n 201023 HospitalNot described(I) 9 hospitalsActors: Multidisciplinary team and hospital managers Actions: Site facilitation, audit and written feedback, Resources: opinion leadersAudit and written feedback of baseline performance.Cust fee				Dose: Two 2-hour face-to-face training sessions		
Hospital68 patientsActions: Education sessionUse: One day face-to-face workshopDose: One day face-to-face workshop(C) 5 Stroke units, 52 patientsResources: Workbook, opinion leadersLakshminaraya n 201023 HospitalNot described(I) 9 hospitalsActors: Multidisciplinary team and hospital managers Actions: Site facilitation, audit and written feedback, Resources: opinion leadersAudit and written feedback of baseline performance.Cust fee				Resources: Workbook.		
Lakshminaraya Not described (I) 9 hospitals Actors: Multidisciplinary team and hospital managers Audit and written feedback of Cust Hospital Actions: Site facilitation, audit and written feedback, Besources: opinion leaders Besources Besources	Jones, 2005 ²²	Not described	(I) 5 Stroke units,	Actors: Nurses	Usual care.	Nil
(C) 5 Stroke units, 52 patientsResources: Workbook, opinion leadersLakshminaraya n 201023Not described(I) 9 hospitals Actors: Multidisciplinary team and hospital managers Actions: Site facilitation, audit and written feedback, Resources: opinion leadersAudit and written feedback of baseline performance.Cust fee fee	Hospital		68 patients			
52 patients 52 patients Lakshminaraya n Not described (I) 9 hospitals n 2010 ²³ Actors: Multidisciplinary team and hospital managers Actions: Site facilitation, audit and written feedback, Resources: opinion leaders Audit and written feedback of baseline performance. Cust baseline performance.			(C) 5 Stroke units,			
n 2010 ²³ Actions: Site facilitation, audit and written feedback, baseline performance. fee Hospital Resources: opinion leaders			52 patients			
Hospital Resources: opinion leaders	,	Not described	(I) 9 hospitals			Customized
· · ·					baseline performance.	feedback.
	Hospital			Resources: opinion leaders		
18						18
http://mc.manuscriptcentral.com/clinrehab				http://mc.manuscriptcentral.com/clinrehab		

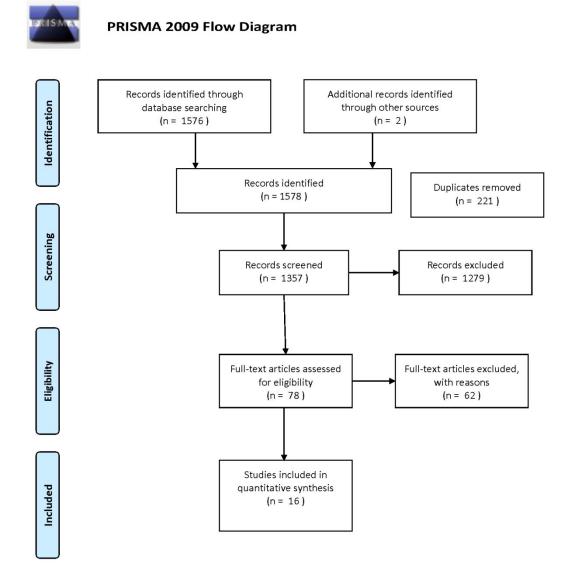
Author and Setting	Theoretical Framework	Participants (n)	Intervention Condition	Control Condition	Contextuali- zation
Setting	FIGHEWUIK	(C) 10 hospitals			Barriers
					addressed.
Lynch 2015 ³³	Grol and	(I) 5 hospitals	Actors: Multidisciplinary team	One 30-minute education	Barrier
Lynch 2010	Wensing		Actions: Workshops, site facilitation, audit and feedback	session and provision of	identification
	'Implementati	(C) 5 hospitals	Dose: Over 2 weeks – one-hour education and then 2x30	hardcopies of intervention	and local
	on for change'		minute for audit and feedback. One additional hour	tool and access to online	strategy
			workshop for barrier identification.	resources.	development
			Resources: Site champions, reminders, choice of site visits		session with
			or education		feedback.
McCluskey	Not described	(I) 11 teams, 164	Actors: Health care team	Sent clinical guideline by mail.	Local feedback
2016 ³²		patients	Actions: One workshop, audit and feedback	,	
Community		(C) 10 teams, 115	Dose: 2-hour face-to-face workshop and 1-hour booster at		
		patients	12 months		
		k	Resources: Provision guidelines and target		
			recommendations with training materials		
Middleton	Not described	(I) 10 stroke units,	Actors: Multidisciplinary team	Received abridged version of	Workshops
2011 ²⁴		1294 patients	Actions: Site facilitation, workshops	existing guidelines.	addressed loc
Hospital			Dose: 2 Face-to-face and site visits		barriers
		(C) 9 stroke units,	Resources: Site champions, reminders (phone/email)		
		951 patients			
Panella 2012 ²⁵	Not described	(I) 7 stroke units,	Actors: Multidisciplinary team	Usual care.	Organizationa
Hospital		238 patients	Actions: Workshops, site facilitation		adaptation o
			Dose: 3-day face-to-face training in quality improvement of		Clinical
		(C) 7 stroke units,	clinical pathways		Pathways
		238 patients	Resources: Evidence-based key intervention and indicator		
			information.		
Pennington ²⁶	Diffusion of	(I) 8 SLP	Actors: Speech and language pathologists	2.5 days face-to-face training	Choice of
2005	Innovation	departments, 708	Actions: Workshops	on the critical appraisal of	guideline
Hospital		patients	Dose: Five-day face-to-face training on the critical appraisal	published research studies	implemented
			of published research studies and practice guidelines and	and practice guidelines.	per local action
			2.5 days training on change management.		plan.

Page	21	of	34
------	----	----	----

Author and Setting	Theoretical Framework	Participants (n)	Intervention Condition	Control Condition	Contextual zation
		(C) 9 SLP departments, 762 patients	Resources: nil		
Power 2014 ²⁷	Quality	(I) 10 hospitals,	Actors: Multidisciplinary team	Usual care.	Local feasil
Hospital	Improvement	3533 patients	Actions: Workshops, site facilitation (mentorship and		reliability
-	Collaborative	·	opinion leader), weekly meeting and monthly review of		evideno
	using 'model	(C)11 hospitals,	progress		
	for	3059 patients	Dose: Four days face-to-face training		
	Improvement'	· · · · · · · · · · · · · · · · · · ·	Resources: Web-based portal		
Ranta 2015 ²⁸ Community	Not described	(I) 29 clinics, 119 patients	Actors: General medical practitioners Actions: Workshops	One hour face-to-face didactic education session. Usual care	Nil
			Dose: one-day training in electronic support tools and one		
		(C) 27 clinics, 192 patients)	hour face-to-face didactic education session Resources: Electronic reminders		
Strasser	Treatment,	(I) 15 Medical	Actors: Multidisciplinary	Audit and feedback.	Site spec
2008 ²⁹	Implementatio	centres, 227 staff,	Actions: Site facilitation, workshops, audit and feedback		performa
Rehab	n Delivery,	439 patients	Dose: 2.5-day face-to-face workshops,		with
	Receipt and		Resources: nil		recommen
	enactment	(C) 16 Medical			ns
	(Lichenstein)	centres, 237 staff,			
		350 patients			
Sulch 2000 ³⁰	Not described	(I) 76 Patients	Actors: Multidisciplinary team	Conventional multidisciplinary	
Rehab			Actions: Site facilitation (opinion leader), team meetings	care	
		(C) 76 Patients	Dose: over 3-months		
			Resources: nil		
van Peppen,	Theories by	(I) 15 Clinicians	Actors: Physical Therapists	Actions: Educational workshop	
200918	Ajzen and Grol		Actions: Educational workshop facilitated by expert tutor	facilitated by non-expert tutor	
Acute and		(C) 15 Clinicians	Dose: 5x2-hour sessions over 14 weeks		
rehab			Resources: nil		
					20
			http://mc.manuscriptcentral.com/clinrehab		
			http://me.manuscripteentral.com/ennenab		

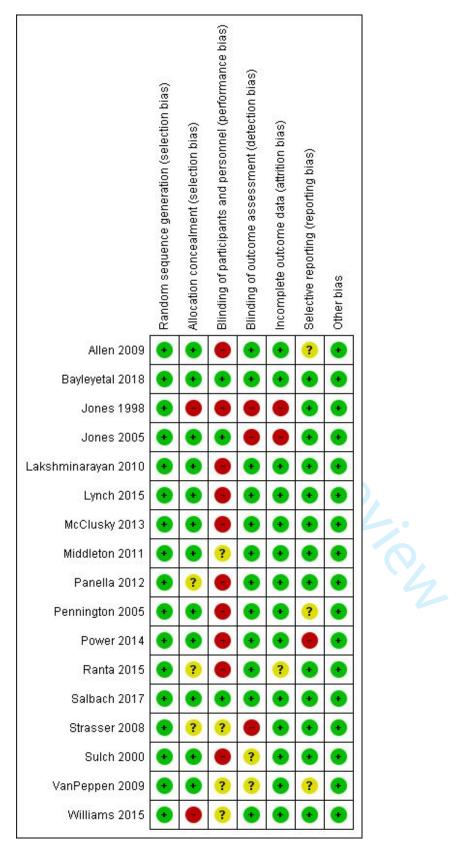
Author and Setting	Theoretical Framework	Participants (n)	Intervention Condition	Control Condition	Contextuali- zation
Williams 2015 ³¹	Not described	(I) 6 hospitals, 1147 patients	Actors: Multidisciplinary team Actions: Site facilitation (Mentorship), workshops, audit	Feedback only.	Identification o operational
Hospital		(C) 6 hospitals, 1017 patients	and feedback Dose: Face-to-face training sessions, monthly and quarterly feedback		barriers
l=intervention, (^= control		Resources: nil		
			Resources: nil		
					21

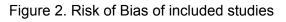




From: Moher D, Liberati A, Tetzlaff J, Altman DG, The PRISMA Group (2009). Preferred Reporting Items for Systematic Reviews and Meta-Analyses: The PRISMA Statement. PLoS Med 6(7): e1000097. doi:10.1371/journal.pmed1000097

For more information, visit <u>www.prisma-statement.org</u>.





1	
2 3	APPENDIX 1 Search Strategy
4	
5 6	APPENDIX 1i: Search Strategy for EMBASE(OVID host) SEARCH SYNTAX
7 8	({[stroke] + [rehabilitation]} + [KT]) + ([education/modalities] or [outcomes])
9	Concept: Stroke and Rehab
10 11	1. exp Stroke/ (181,703)
12	2. stroke*.ti,ab. (347,912)
13	3. ((CVA or apoplexy or (cerebr* or brain)) adj3 (infarct* or stroke* or accident*)).ti,ab.
14	(61,386) 4 1 or 2 or 3 [otroko] (422,154)
15	4. 1 or 2 or 3 [stroke] (423,154)
16 17	Concept: Rehabilitation
18	5. rh.fs. (143,528)
19	6. rehab*.ti,ab. (211,333)
20	7. "physical and rehabilitation medicine".ti,ab. (495)
21	8. exp Rehabilitation/ or exp Physical Therapy Modalities/ (415,706)
22	9. ("physical therap*" or physiotherap* or "occupational therap*" or "speech therap*" or
23 24	"speech patholog*" or "language therap*" or "language patholog*" or "recreation* therap*" or
25	"social worker*" or nurs* or dietic* or physician* or physiatrist* or neurolog*).ti,ab.
26	(1,422,947) 10. Health Personnel/ or Allied Health Personnel/ or Community Health Workers/ or Dental
27	Auxiliaries/ or Dental Assistants/ or Dental Hygienists/ or Dental Technicians/ or Dental
28	or Licensed Practical Nurses/ or Nurses' Aides/ or Physical Therapist Assistants/ or
29 30	Audiologists/ or Caregivers/ or Dental Staff/ or Dental Staff, Hospital/ or Dentists/ or Faculty,
30 31	Dental/ or Faculty, Medical/ or Faculty, Nursing/ or Health Educators/ or Medical Staff/ or
32	Medical Staff, Hospital/ or Hospitalists/ or Nurses/ or Nursing Staff/ or Nutritionists/ or
33	Occupational Therapists/ or Pharmacists/ or Physical Therapists/ or Physicians/ or General
34	Practitioners/ or Geriatricians/ or Neurologists/ or Physiatrists/ or Physicians, Family/ or
35	Nursing/ or Dietician/ or Social Work/ (932,961) 11. 5 or 6 or 7 or 8 or 9 or 10 [rehabilitation] (2,424,149)
36 37	11. 5 6 6 6 7 6 8 6 9 6 10 [renabilitation] (2,424,149)
38	Concept: Knowledge Translation
39	12. (knowledge adj2 (application* or apply or applies or applying or broke* or creation or
40	diffus* or disseminat* or exchang* or implement* or management or mobili* or translat* or
41	transfer* or uptak* or utili*)).ti,ab. (20,189)
42	13. (evidence* adj2 (exchang* or translat* or transfer* or diffus* or disseminat* or implement*
43 44	or management or mobil* or uptak* or utili*)).ti,ab. (16,716)
45	14. ((KT or knowledge) adj2 (application* or apply or applies or applying or broke* or diffus*
46	or disseminat* or decision* or exchang* or implement* or intervent* or mobili* or plan* or policy or policies or strateg* or translat* or transfer* or uptak* or utili*)).ti,ab. (22,464)
47	15. (research* adj2 (diffus* or disseminat* or exchang* or transfer* or translation* or
48	application* or apply or applies or applying or implement* or mobil* or transfer* or uptak* or
49 50	utili*)).ti,ab. (35,968)
51	16. ("research findings into action" or "research to action" or "research into action" or
52	"evidence to action" or "evidence to practice" or "evidence into practice").ti,ab. (14,650)
53	17. ("research utilis*" or "research utiliz*" and ("decision mak*" or "decision-mak*" or "policy
54 55	mak*" or "policy-mak*" or "policy decision*" or "health* polic*" or practice or action*1)).ti,ab. (605)
55 56	17. Diffusion of Innovation/ or (diffusion adj2 innovation).ti,ab. (12,713)
57	19. (leader* adj1 (opinion or educat* or influen*)).ti,ab. (2,736)
58	20. (("systematic review*" or "knowledge synthes*") adj5 ("decision mak*" or "policy mak*" or
59	"policy decision*" or "health polic*")).ti,ab. (510)
60	

4

5

6

7

8

9

10

11

12

13

15

16

17 18

19

21

23

24

25

26

27

29

31

32

33 34

35 36

37

38

39

40

41

46 47

48

49 50 51

53

54

55

56

57

60

21. (("systematic review*" or "knowledge synthes*") adj2 (application* or implement* or utili*ation or utilize* or utilise* or utili*ing)).ti,ab. (421) 22. "research utili*ation".ti.ab. (672) 23. ("evidence base*" or "evidence inform*") adi5 (decision* or plan* or policy or policies or practice or action*).ti.ab. (26.307) 24. ("decision support system*" or reminder* or "multidisciplinary team*" or researcherclinician* or mentor* or "opinion leader*").ti,ab. (68,523) 25. Decision Support Systems/ or Decision Support Techniques/ or Mentor/ or Leadership/ or Reminder System/ (78.987) 26. 12 or 13 or 14 or 15 or 16 or 17 or 18 or 19 or 20 or 21 or 22 or 23 or 24 or 25 [KT] (245, 821)14 Concept: Education/ Modalities 27. (educat* adj2 (continuing or nurs* or physician* or professional or medical)).ti,ab. (95,755)28. Clinical Protocols/ or Clinical Practice/ or Pamphlets/ or Audiovisual Aids/ or Manuals as 20 Topic/ or Inservice Training/ or Health Education/ or Consumer Health Information/ or Patient Education/ (835.546) 22 29. (class* or workshop* or "audiovisual aid*" or "inservice training" or leaflets).ti,ab. (1,664,745)30. 27 or 28 or 29 or 30 [education/modalities] (2,529,813) Concept: Outcomes 31. Health Knowledge, Attitudes, Practice/ or Practice Guidelines as Topic/ or "Attitude of Health Personnel"/ or Patient Care/ or Patient Care Planning/ or Guideline Adherence/ 28 (664, 483)32. ((clinic* or practice) adj3 (behavio*r* or attitude* or knowledge or pathway or 30 guideline*)).ti,ab. (123,922) 33. (patient or health) adj2 ("care planning") ti, ab. (1,257) 34. 31 or 32 or 33 [outcomes] (754,605) RESULTS 35. 4 and 11 [stroke and rehabilitation] (111,649) 36. 35 and 26 [stroke and rehabilitation] and [KT] (2,544) 37. 30 or 34 [education/modalities] or [outcomes] (3,111,092) 38. 36 and 37 {[stroke and rehabilitation] and [KT]} and {[education/modalities] or [outcomes]} (1,204) 39. Limit 38 to (English language and vr="1980-current") (1,171) APPENDIX 1ii: Search Strategy for MEDLINE (OVID host) SEARCH SYNTAX Search Strategy: ({[stroke] + [rehabilitation]} + [KT]) + ([education/modalities] or [outcomes]) Concept: Stroke and Rehab 52 1. exp Stroke/ (120,092) 2. stroke*.ti,ab. (221,369) 3. ((CVA or apoplexy or (cerebr* or brain)) adj3 (infarct* or stroke* or accident*)).ti,ab. (41, 917)4. 1 or 2 or 3 [stroke] (268,336) 58 Concept: Rehabilitation 59 5. rh.fs. (188,649)

2	
3	6. rehab*.ti,ab. (151,032)
4	7. "physical and rehabilitation medicine".ti,ab. (336)
5	8. exp Rehabilitation/ or exp Physical Therapy Modalities/ (288,786)
6	9. ("physical therap*" or physiotherap* or "occupational therap*" or "speech therap*" or
7	
8	"speech patholog*" or "language therap*" or "language patholog*" or "recreation* therap*" or
9	"social worker*" or nurs* or dietic* or physician* or physiatrist* or neurolog*).ti,ab.
10	(1,099,853)
11	10. Health Personnel/ or Allied Health Personnel/ or Community Health Workers/ or Dental
12	Auxiliaries/ or Dental Assistants/ or Dental Hygienists/ or Dental Technicians/ or Denturists/
13	or Licensed Practical Nurses/ or Nurses' Aides/ or Physical Therapist Assistants/ or
14	Audiologists/ or Caregivers/ or Dental Staff/ or Dental Staff, Hospital/ or Dentists/ or Faculty,
15	Dental/ or Faculty, Medical/ or Faculty, Nursing/ or Health Educators/ or Medical Staff/ or
16	Medical Staff, Hospital/ or Hospitalists/ or Nurses/ or Nursing Staff/ or Nutritionists/ or
17	Occupational Therapists/ or Pharmacists/ or Physical Therapists/ or Physicians/ or General
18	Practitioners/ or Geriatricians/ or Neurologists/ or Physiatrists/ or Physicians, Family/ or
19	Nursing/ or Dietician/ or Social Work/ (391,897)
20	11. 5 or 6 or 7 or 8 or 9 or 10 [rehabilitation] (1,752,670)
21	
22	Concept: Knowledge Translation
23	12. (knowledge adj2 (application* or apply or applies or applying or broke* or creation or
24	diffus* or disseminat* or exchang* or implement* or management or mobili* or translat* or
25	transfer* or uptak* or utili*)).ti,ab. (15,257)
26	13. (evidence* adj2 (exchang* or translat* or transfer* or diffus* or disseminat* or implement*
27	or management or mobil* or uptak* or utili*)).ti,ab. (13,007)
28	14. ((KT or knowledge) adj2 (application* or apply or applies or applying or broke* or diffus*
29	or disseminat* or decision* or exchang* or implement* or intervent* or mobili* or plan* or
30	
31	policy or policies or strateg* or translat* or transfer* or uptak* or utili*)).ti,ab. (17,224)
32	15. (research* adj2 (diffus* or disseminat* or exchang* or transfer* or translation* or
33	application* or apply or applies or applying or implement* or mobil* or transfer* or uptak* or
34	utili*)).ti,ab. (28,213)
35	16. ("research findings into action" or "research to action" or "research into action" or
36	"evidence to action" or "evidence to practice" or "evidence into practice").ti,ab. (11,865)
37	17. ("research utilis*" or "research utiliz*" and ("decision mak*" or "decision-mak*" or "policy
38	mak*" or "policy-mak*" or "policy decision*" or "health* polic*" or practice or action*1)).ti,ab.
39	(571)
40	18. Diffusion of Innovation/ or (diffusion adj2 innovation).ti,ab. (17,110)
41	19. (leader* adj1 (opinion or educat* or influen*)).ti,ab. (2,166)
42	20. (("systematic review*" or "knowledge synthes*") adj5 ("decision mak*" or "policy mak*" or
43	"policy decision*" or "health polic*")).ti,ab. (383)
44 45	21. (("systematic review*" or "knowledge synthes*") adj2 (application* or implement* or
45 46	utili*ation or utilize* or utilise* or utili*ing)).ti,ab. (345)
40	22. "research utili*ation".ti,ab. (683)
47 48	23. ("evidence base*" or "evidence inform*") adj5 (decision* or plan* or policy or policies or
48	practice or action*).ti,ab. (21,155)
50	24. ("decision support system*" or reminder* or "multidisciplinary team*" or researcher-
50	clinician* or mentor* or "opinion leader*").ti,ab. (45,403)
52	25. Decision Support Systems/ or Decision Support Techniques/ or Mentor/ or Leadership/
53	or Reminder System/ (68,826)
54	26. 12 or 13 or 14 or 15 or 16 or 17 or 18 or 19 or 20 or 21 or 22 or 23 or 24 or 25 [KT]
55	(196,401)
56	
57	Concept: Education/ Modalities
58	27. (educat* adj2 (continuing or nurs* or physician* or professional or medical)).ti,ab.
59	(85,323)
60	

28. Clinical Protocols/ or Clinical Practice/ or Pamphlets/ or Audiovisual Aids/ or Manuals as Topic/ or Inservice Training/ or Health Education/ or Consumer Health Information/ or Patient Education as Topic/ or Teach-Back Communication/ (195,717) 29. (class* or workshop* or "audiovisual aid*" or "inservice training" or leaflets).ti,ab. (1.288.304)30. 27 or 28 or 29 [education/modalities] (1,550,262) Concept: Outcomes 31. Health Knowledge, Attitudes, Practice/ or Practice Guidelines as Topic/ or "Attitude of Health Personnel"/ or Patient Care/ or Patient Care Planning/ or Guideline Adherence/ (366, 943)32. ((clinic* or practice) adj3 (behavio* or attitude* or knowledge or pathway or guideline*)).ti,ab. (88,398) 33. (patient or health) adj2 ("care planning").ti,ab. (967) 34. 31 or 32 or 33 [outcomes] (432,339) Results 35. 4 and 11 [stroke and rehabilitation] (62,884) 36. 35 and 26 [stroke and rehabilitation] and [KT] (1,114) 37. 30 or 34 [education/modalities] or [outcomes] (1,916,360) 38. 36 and 37 {[stroke and rehabilitation] and [KT]} and {[education/modalities] or [outcomes]} (422) 39. limit 38 to (English language and yr="1980-current")(407) APPENDIX 1iii: Search Strategy for CINAHL (EBSCOhost) Concept: Stroke and Rehabilitation S1 (MH "Stroke+") (59,623) S2 stroke (98,475) S3 cerebral infarct* or brain infarct* (5,003) S4 brain accident* or cerebral accident* (527) S5 cerebral vascular accident or CVA (937) S6 S1 OR S2 OR S3 OR S4 OR S5 [stroke] (101,044) S7 occupational therap* (39,496) S8 physical therap* or physiotherap* (69,155) S9 speech language patholog* (13,534) S10 speech language therap* (2,641) S11 neurolog* (68,450) S12 physician* (08,011) S13 physiatrist* (636) S14 nurs* (818,719) S15 rehab* (160,639)

1 2 3

4

5

6

7

8

9 10

11

12

13

14

15

16

17 18

19 20

21

22

23

24

25

26

27 28 29

30 31

32 33

34

35 36

37 38

39 40

41

42 43

44 45

46

47 48

49 50

51 52

53

54 55

56 57

1 2 3	
4 5	
6 7 8	
9 10 11	
11 12 13	
14 15	
16 17 18	
19 20	
21 22 23	
24 25	
26 27 28	
29 30 31	
32 33	
34 35 36	
37 38	
39 40 41	
42 43	
44 45 46	
47 48	
49 50 51	
52 53	
54 55 56	
57 58	
59 60	

S16 (MH "Occupational Therapy+") OR (MH "Rehabilitation+") OR (MH "Physical Therapy+") OR (MH "Neurology+") OR (MH "Physiatry+") OR (MH "Nursing+") OR (MH "Recreational Therapy+") OR (MH "Social Work+") (269,197)

Concept: Knowledge Translation

S17 knowledge mediation or knowledge transfer or knowledge exchange or knowledge uptake or knowledge translat* or knowledge mobili?* (4,734)

S18 research mediation or research transfer or research translat* or research exchange or research uptake (6,332)

- S19 (MH "Diffusion of Innovation") (12,042)
- S20 (MH "Selective Dissemination of Information") (39)
- S21 (MH "Professional Practice, Evidence-Based+") (69,427)
 - S22 (MH "Information Management+") OR (MH "Knowledge Management+") (10,968)

S23 S17 OR S18 OR S19 OR S20 OR S21 OR S22 [KT] (98,194)

Concept: Intervention Modalities

S24 workshop* (23,237)

- S25 (MH "Information Resources+") (418,381)
- S26 inservice* (846)
 - S27 (MH "Education, Non-Traditional+") (9,029)
 - S28 (MH "Audiovisuals+") (102,400)
 - S29 (MH "Seminars and Workshops+") (14,644)
- S30 (MH "Education, Continuing+") (30,553)
- S31 (MH "Professional Practice+") (253,482)

S32 S24 OR S25 OR S26 OR S27 OR S28 OR S29 OR S30 OR S31 [modalities] (687,657)

- Concept: Outcomes
 - S33 clinician* behavio?r* or clinician* attitude* or clinician* knowledge (1,969)
- S34 practice behavio?r* or practice attitude* or practice knowledge (17,107)
- S35 (MH "Attitude of Health Personnel+") (82,040)
- S36 (MH "Professional Knowledge+") OR (MH "Health Knowledge+") (41,459)
- S37 (MM "Practice Guidelines") (25,062)
- S38 (MM "Guideline Adherence") (5,687)
 - S39 (MM "Critical Path") (2,938)
 - S40 (MM "Patient Care Plans") (2,193)
 - S41 S33 OR S34 OR S35 OR S36 OR S37 OR S38 OR S39 OR S40 [outcomes] (163,466)

S42 S7 OR S8 OR S9 OR S10 OR S11 OR S12 OR S13 OR S14 OR S15 OR S16 [rehab] (1,398,831)

Results

- 3 4	S43 S6 AND S42 {stroke and rehabilitation} (32,725)
5	S44 S23 AND S43 [{stroke and rehabilitation} and KT] (995)
6 7	S45 S32 OR S41 [outcomes or modalities] (803,804)
8	S46 S44 AND S45 stroke and rehabilitation} and KT and [outcomes or modalities] (911)
9 10	S46 limit to english language (870)
11	
12	
13 14	
15	
16	APPENDIX 1iv: Search Strategy for COCHRANE CENTRAL (OVID host) SEARCH SYNTAX
17	
18 19	Search Strategy:
20	({[stroke] + [rehabilitation]} + [KT]) + ([education/modalities] or [outcomes])
21	
22	Concept: Stroke and Rehab
23 24	1. exp Stroke/ (7,829) 2. stroke*.ti,ab. (36,925)
25	3. ((CVA or apoplexy or (cerebr* or brain)) adj3 (infarct* or stroke* or accident*)).ti,ab.
26	(4,449)
27	4. 1 or 2 or 3 [stroke] (39,933)
28 29	
30	Concept: Rehabilitation
31	5. rh.fs. (16,542) 6. rehab*.ti,ab. (22,092)
32	7. "physical and rehabilitation medicine".ti,ab. (22)
33	8. exp Rehabilitation/ or exp Physical Therapy Modalities/ (31,597)
34 35	9. ("physical therap*" or physiotherap* or "occupational therap*" or "speech therap*" or
36	"speech patholog*" or "language therap*" or "language patholog*" or "recreation* therap*" or
37	"social worker*" or nurs* or dietic* or physician* or physiatrist* or neurolog*).ti,ab. (69,173)
38	10. Health Personnel/ or Allied Health Personnel/ or Community Health Workers/ or Dental Auxiliaries/ or Dental Assistants/ or Dental Hygienists/ or Dental Technicians/ or Denturists/
39 40	or Licensed Practical Nurses/ or Nurses' Aides/ or Physical Therapist Assistants/ or
40	Audiologists/ or Caregivers/ or Dental Staff/ or Dental Staff, Hospital/ or Dentists/ or Faculty,
42	Dental/ or Faculty, Medical/ or Faculty, Nursing/ or Health Educators/ or Medical Staff/ or
43	Medical Staff, Hospital/ or Hospitalists/ or Nurses/ or Nursing Staff/ or Nutritionists/ or
44 45	Occupational Therapists/ or Pharmacists/ or Physical Therapists/ or Physicians/ or General Practitioners/ or Geriatricians/ or Neurologists/ or Physiatrists/ or Physicians, Family/ or
46	Nursing/ or Dietician/ or Social Work/ (6,405)
47	11. 5 or 6 or 7 or 8 or 9 or 10 [rehabilitation] (117,874)
48	
49 50	Concept: Knowledge Translation
50 51	12. (knowledge adj2 (application* or apply or applies or applying or broke* or creation or
52	diffus* or disseminat* or exchang* or implement* or management or mobili* or translat* or
53	transfer* or uptak* or utili*)).ti,ab. (1,124) 13. (evidence* adj2 (exchang* or translat* or transfer* or diffus* or disseminat* or implement*
54	or management or mobil* or uptak* or utili*)).ti,ab. (1,750)
55 56	14. ((KT or knowledge) adj2 (application* or apply or applies or applying or broke* or diffus*
57	or disseminat* or decision* or exchang* or implement* or intervent* or mobili* or plan* or
58	policy or policies or strateg* or translat* or transfer* or uptak* or utili*)).ti,ab. (2,208)
59	
60	

1	
2	
3	15. (research* adj2 (diffus* or disseminat* or exchang* or transfer* or translation* or
4	application* or apply or applies or applying or implement* or mobil* or transfer* or uptak* or
5	utili*)).ti,ab. (2, 055)
6	16. ("research findings into action" or "research to action" or "research into action" or
7	"evidence to action" or "evidence to practice" or "evidence into practice").ti,ab. (183)
8	17. ("research utilis*" or "research utiliz*" and ("decision mak*" or "decision-mak*" or "policy
9	mak*" or "policy-mak*" or "policy decision*" or "health* polic*" or practice or action*1)).ti,ab.
10	
11	(23)
12	18. Diffusion of Innovation/ or (diffusion adj2 innovation).ti,ab. (148)
13	19. (leader* adj1 (opinion or educat* or influen*)).ti,ab. (189)
14	20. (("systematic review*" or "knowledge synthes*") adj5 ("decision mak*" or "policy mak*" or
15	"policy decision*" or "health polic*")).ti,ab. (15)
16	21. (("systematic review*" or "knowledge synthes*") adj2 (application* or implement* or
17	utili*ation or utilize* or utilise* or utili*ing)).ti,ab. (10)
18	22. "research utili*ation".ti,ab. (21)
19	23. ("evidence base*" or "evidence inform*") adj5 (decision* or plan* or policy or policies or
20	
21	practice or action*).ti,ab. (1,237)
22	24. ("decision support system*" or reminder* or "multidisciplinary team*" or researcher-
22	clinician* or mentor* or "opinion leader*").ti,ab. (5,031)
	25. Decision Support Systems/ or Decision Support Techniques/ or Mentor/ or Leadership/
24	or Reminder System/ (1,887)
25	26. 12 or 13 or 14 or 15 or 16 or 17 or 18 or 19 or 20 or 21 or 22 or 23 or 24 or 25 [KT]
26	(13,069)
27	
28	Concept: Education/ Modalities
29	
30	27. (educat* adj2 (continuing or nurs* or physician* or professional or medical)).ti,ab. (2,903)
31	28. Clinical Protocols/ or Clinical Practice/ or Pamphlets/ or Audiovisual Aids/ or Manuals as
32	Topic/ or Inservice Training/ or Health Education/ or Consumer Health Information/ or Patient
33	Education as Topic/ or Teach-Back Communication/ (17,093)
34	29. (class* or workshop* or "audiovisual aid*" or "inservice training" or leaflets).ti,ab. (49,481)
35	30. 27 or 28 or 29 or 30 [education/modalities] (67,442)
36	
37	Concept: Outcomes
38	31. Health Knowledge, Attitudes, Practice/ or Practice Guidelines as Topic/ or "Attitude of
39	Health Personnel"/ or Patient Care/ or Patient Care Planning/ or Guideline Adherence/
40	
41	(9,397)
42	32. ((clinic* or practice) adj3 (behavio* or attitude* or knowledge or pathway or
43	guideline*)).ti,ab. (7,106)
44	33. (patient or health) adj2 ("care planning").ti,ab. (37)
45	34. 31 or 32 or 33 [outcomes] (15,700)
46	
47	Results
	35. 4 and 11 [stroke and rehabilitation] (9,985)
48	36. 35 and 26 [stroke and rehabilitation] and [KT] (209)
49	
50	37. 30 or 34 [education/modalities] or [outcomes] (78,229)
51	38. 36 and 37 {[stroke and rehabilitation] and [KT]} and {[education/modalities] or
52	[outcomes]} (69)
53	39. limit 38 to (English language and yr="1980-current")(52)
54	
55	
56	
57	
58	
59	
60	

APPENDIX 2:

Screening Tool - Inclusion criteria checklist for reviewing full text articles

First Author/ year:	Reviewer:
Study Objectives:	
Study Inclusion/ Exclusion Criteria:	
Type of Study Design: Is the study design an RCT?	□ Yes
Comments:	□ No
Type of Clinician: Does the study include ANY of the following professionals working in the field of STROKE patient care at any stage in the continuum of patient care?	□ Yes □ No
 Physical Therapist Occupational Therapist Nurse Physiatrist Physician Speech Language Pathologist Dietician Social Work Neurologist Recreation therapist Comments: 	
following locations or settings? Inpatient (acute, sub-acute, long term care) Outpatient (private/ public/ community) Rehabilitation Centre Comments:	□ Yes□ No□ Uncertain
Type of Intervention: Does the study include the implementation of a KT intervention including ALL of the following objectives?	□ Yes □ No
 The intervention targets clinicians (as defined above) The intervention is a Professional Intervention and/ or Organizational Intervention defined by the EPOC Taxonomy The intervention modality includes one or more of the following: education session, lecture, workshop, in-service, manual, pamphlets/ information package, or computer/ audiovisual format/or reminder or multidisciplinary team or clinical or patient decision tool or researcher-clinician intervention or local opinion leader or audit or consensus process or case discussion or mentoring or Comments: 	Uncertain

Type of Outcome Measure: Does the study report quantitative or qualitative assessed change in ANY of the	🗆 Yes
following outcomes?	🗆 No
 Clinician practice behavior Clinician adherence to practice guidelines Clinician knowledge of or attitudes to practice standards Clinician use of evidence in practice Clinician use of evidence in policy making Clinician practice competency Patient outcomes 	□ Uncertain
Other: Does the paper comply with ALL of the following criteria?	□ Yes
Original article written in English	🗆 No
Peer-reviewed article	
Published between 1980 to current	
Study included n > 5 at study completion Comments:	
Total number of questions answered "yes":	/6
Selection Criteria	L
□ Exclude study (Answered "no" to one or more of the above	six questions)
 Include study as background information (Answered the above six questions; however, provides relevant background and rationale) 	
 Include study for systematic review (Answered "yes" to all o questions) 	f the above six

http://mc.manuscriptcentral.com/clinrehab

for per perient