

Central Lancashire Online Knowledge (CLoK)

Title	Numerical simulation of decomposition of Polymer Nano-composites: Investigation of the Influence of the Char Structure
Туре	Article
URL	https://clok.uclan.ac.uk/19926/
DOI	https://doi.org/10.1016/j.egypro.2015.02.086
Date	2015
Citation	Xioanan, Ren, Zong, Ruowen, Hu, Yuan, Siuming, Lo, Stec, Anna A and Hull, T Richard (2015) Numerical simulation of decomposition of Polymer Nano- composites: Investigation of the Influence of the Char Structure. Energy Procedia, 66. pp. 165-168. ISSN 1876-6102
Creators	Xioanan, Ren, Zong, Ruowen, Hu, Yuan, Siuming, Lo, Stec, Anna A and Hull, T Richard

It is advisable to refer to the publisher's version if you intend to cite from the work. https://doi.org/10.1016/j.egypro.2015.02.086

For information about Research at UCLan please go to http://www.uclan.ac.uk/research/

All outputs in CLoK are protected by Intellectual Property Rights law, including Copyright law. Copyright, IPR and Moral Rights for the works on this site are retained by the individual authors and/or other copyright owners. Terms and conditions for use of this material are defined in the <u>http://clok.uclan.ac.uk/policies/</u>





Available online at www.sciencedirect.com



Procedia

Energy Procedia 66 (2015) 165 - 168

The 12th International Conference on Combustion & Energy Utilisation – 12ICCEU

Numerical simulation of decomposition of polymer nano-composites: investigation of the influence of the char structure

Xiaonan REN¹, Ruowen Zong^{1*}, Yuan Hu¹, Siuming Lo², Anna A. Stec³, T. Richard Hull³

 State Key Laboratory of Fire Science, University of Science and Technology of China, Jinzhai Road 96, Hefei, Anhui 230026, PR China.2. Department of Civil and Architectural Engineering, City University of Hong Kong and USTC-CityU Joint Advanced Research Centre, Suzhou, PR China. 3. Centre for Fire and Hazards Science, University of Central Lancashire, Preston PR1 2HE, UK

Abstract

In recent years, nano-particles such as nano-clays, carbon nanotubes and graphenes have been extensively used in flame-retardant polymeric materials. The surface char layer formed in combustion acts as protective barriers that limit the heat transfer into the unpyrolysed polymer and volatilization of combustible degradation products and diffusion of oxygen into the material. A numerical simulation tool Thermakin is used to simulate the thermal decomposition of the neat polymers (polypropylene (PP), Acrylonitrile Butadiene Styrene (ABS)) and corresponding nano-composites (PP/multi-walled carbon nanotube (PP/MWCNT) and ABS/ graphene nano-sheets /NiFe-layered double hydroxide hybrid (ABS/GNS-LDH) in cone calorimetry experiments. PP/MWCNT forms a porous network while ABS/GNS-LDH forms a compact, dense char layer during combustion. With appropriate input parameters, the heat release rates (or mass loss rates) are predicted very well. Finally, the effect of input parameters on model outputs are discussed.

© 2015 The Authors. Published by Elsevier Ltd. This is an open access article under the CC BY-NC-ND license (http://creativecommons.org/licenses/by-nc-nd/4.0/). Peer-review under responsibility of the Engineering Department, Lancaster University

Keywords: Polymer nanocomposites, Thermal decomposition, ThermaKin, Flame retardance

1. Introduction:

In recent years, nano-composites such as nano-clays, carbon nanotubes and graphenes have been increasingly used. A number of studies show that the nanoparticles used in small quantities can reduce the heat release rate significantly. The main fire retardant mechanisms are considered to be the formation of char barriers against the heat and volatiles. It is found that a porous network-structured floccule layer is

^{*} Corresponding author. Tel.: 0551-63606439

E-mail address: zongrw@ustc.edu.cn

formed in PP/MWCNT composites [1]. Different from the MWCNT, graphene nano-sheets (GNS) can promote the formation of more compact char layers [2]. The flame retardant mechanism of layered double hydroxides (LDH) is attributed to the endothermic decomposition of LDH and the barrier effect brought by carbonaceous char catalyzed by clay particles [3].

Mathematical modelling is an important tool to determine the dominant mechanisms in fire retardancy. Some preliminary attempts to model the nano-composites are available. Zhang and Delichatsios[4] make an effort to quantitatively evaluate the surface layer formed after pyrolysis of PA6- or EVA- or PBT-based clay nano-composites in a cone calorimeter. They assume that the heat flux ratio is proportional to the depth of the pyrolysed material. C. Di Blasi [5] builds a comprehensive transport model to simulate the decomposition of thermoplastic polymer/carbon nanotubes. However, Zhang's model is a semi-empirical model and Blasi's model doesn't consider the gas flow resistance.

In this paper, a recently developed numerical model ThermaKin [6] is used to predict the pyrolysis of neat polymer and corresponding nano-composites in cone calorimetry experiments. After validated with experimental data, parametric analysis is carried out to investigate the impact of some parameters on the HRR (or MLR) of the nano-composite material.

2. Experimental and Modelling methods

Experiment cases: The cone calorimeter experiments of PP and PP/MWCNT nanocomposites were carried out by Kashiwagi and coworkers [1]. The mass fraction of MWCNT was 1%. The samples were with a thickness of 4 mm and a diameter of 75 mm. An external radiant heat flux of 50 KW/m² was used. The cone calorimeter experiments of ABS and ABS/GNS-LDH were reported by Ningning Hong [7]. The mass fraction of GNS-LDH was 2%. The dimensions of the samples were 100mm*100mm*1.5mm. Tests were performed under heat flux of 35 KW/m².

Numerical simulation tool: The numerical model used in this study is ThermaKin, which is developed by Stoliarov and Lyon at the Federal Aviation Administration (FAA), USA. It describes transient energy transport, chemical reactions and mass transport taking place in a one-dimensional object.

Component	Density	Heat	Thermal	Gas transfer	Absorption	Emissiv	
		capacity	conductivity	Coefficient	coefficient	ity	
	ρ	с	k	λ	α	ε	
	(kgm^{-3})	$(J kg^{-1}K^{-1})$	$(WK^{-1}m^{-1})$	(ms^{-1})	$(m^2 kg^{-1})$		
РР	860	2760	0.24	1*10 ⁻⁵	1.2	0.95	
PP/MWCNT	860	2760	0.25	1*10 ⁻⁵	5	0.9	
PP/MWCNT char	20	1000	0.2	1*10 ⁻⁵	100	0.9	
ABS	1200	2350	0.3	1*10 ⁻⁵	2.5	0.9	
ABS/GNS-LDH	1200	2350	0.31	1*10-8	5	0.9	
ABS/GNS-LDH	300	1000	0.2	2*10-9	100	0.9	
char							
Insulation	120	840	0.04	10-35	100	0.12	
Table 2. Kinetic parameters describing decomposition reactions							

Input parameters: **Table 1.** Physical properties of material components

Table 2. Kinetic parameters describing decomposition reactions								
Component	$A(s^{-1})$	$E_a(kJmol^{-1})$	Char yield	Heat of decomposition(Jg ⁻¹)				
PP	9.6*10 ²²	350	0	430				
PP/MWCNT	9.6*10 ²²	350	0.02	430				
ABS	8*10 ¹³	213.3	0.0163	460				
ABS/GNS-LDH	$1.0*10^{12}$	189.053	0.061	460				

Physical properties of material components are obtained from analysis of literature data and estimation by fitting the experiment curves. The property values used in our calculations are shown in table 1. The density of the material is directly calculated with the mass and the dimensions of the samples. Thermal conductivities of the PP and the PP/MWCNT are reported by Kashiwagi[1]. Conductivities of ABS, ABS/GNS-LDH are determined in range of values in literatures. Assuming that the value of heat capacity obtained from the middle of the range between the room temperature and temperature of decomposition can provide a reasonable approximation of the real heat capacity. Heat capacities are determined according to the literature [8]. Gas transfer coefficients are set sufficiently high for PP, PP/MWCNT, PP/MWCNT char, ABS to ensure that fluxes of gaseous components out of a material object are always equal to the rates of its production inside the object. While gas transfer coefficients are set relatively small for ABS/GNS-LDH and its char to describe the gas barrier property of graphene nano-sheets and the compact char layer. The absorptivity and reflectivity of composites are estimated according to previous measurements [9]. The char is assumed to be essentially non-transparent to infrared radiation.

The decomposition progress is described with a single step, first order reaction. The decomposition properties are listed in table2. The properties of pure polymer are reported in [10]. Addition of MWCNT doesn't show significant effect on thermal stability of the polymer, so the decomposition parameters are assumed the same with PP. Kinetic parameters of ABS/GNS-LDH are obtained by fitting the results of thermo-gravimetric analysis. The value of the flame flux is determined by fitting experimental HRR (MLR) histories. For all composites the value of flame heat flux is found to be 10 KW/m².

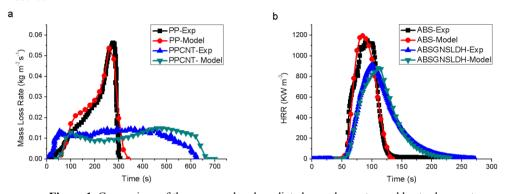


Figure 1. Comparison of the measured and predicted mass loss rates and heat release rate

The comparisons of simulated and experimental MLR (HRR) are shown in Fig. 1. Although there are some minor discrepancies between the calculated and experimental results, the overall agreement is reasonably good. The flame retardant mechanisms of two composites are different. For PP/MWCNT, the char layer is like an insulation barrier to prevent the heat transfer into the underlying polymer. For ABS/GNS-LDH, the compact char reduces the escape rate of generated gas.

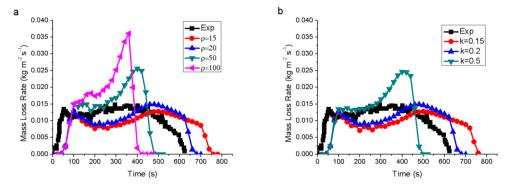


Figure 2. Effect of variations in char density and char conductivity on predicted MLRs

As indicated in Fig. 2, in PP/MWCNT, the char density and char conductivity have huge impact on the mass loss rate. The influence from expansion of char is the same with reduction of its conductivity.

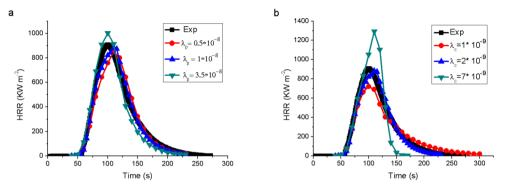


Figure 3. Effect of variations in gas transfer coefficient of nano-composite (left) and char (right) on HRRs

The impacts of mass transfer coefficients on HRRs are presented in Fig. 3. Peaks of HRR decrease when mass transfer coefficients of nano-composites or char residue decrease. The mass transfer coefficient of nano-composites has a large effect on the early stage of the pyrolysis process while the mass transfer coefficient of char has greater influence on the latter part of heat release process.

4. Conclusion

In this work, mass loss rates of PP and PP/MWCNT and heat release rates of ABS/ABS-LDH are predicted with numerical model Thermakin. With reasonable input parameters, predicted and experimental results agree well. In PP/MWCNT, the expansion of char residue plays an important role in the MLR reduction while in ABS/ABS-LDH, the mass resistance of compact char layer is the dominate factor. Finally, parametric analysis is carried out. The influence of char property on the pyrolysis process is significant.

Acknowledgement

The work in this study was financially supported by the National Key Technology R&D Program under Grant 2012BAK03B02, Anhui Science and Technology Plan Project (No.1201b0403014).

References

[1] Takashi Kashiwagi, Eric Grulke, Thermal and flammability properties of polypropylene/carbon nanotube nanocomposites, Polymer 45, 4227–4239, 2004

[2] Shan Liu, Hongqiang Yan, Effect of graphene nanosheets on morphology, thermal stability and flame retardancy of epoxy resin. Composites Science and Technology 90, 40–47, 2014

[3] Costa RF, Wagenknecht U, LDPE/Mg-Al layered double hydroxide nanocomposite: thermal and flammability properties. Polymer Degradation Stability 92, 1813-23, 2007

[4] Zhang JP, Delichatsios M. Further validation of a numerical model for prediction of pyrolysis of polymer nanocomposites in the cone calorimeter. Fire Technology 46,307–19, 2010

[5] C. Di Blasi, A. Galgano, Modelling the thermal degradation of poly (methyl methacrylate)/ carbon nanotube nanocomposites. Polymer Degradation and Stability 98, 266-275, 2013

[6]S.I. Stoliarov, R.E. Lyon, Thermo-Kinetic Model of Burning, Federal Aviation Administration Technical Note DOT/FAA/AR-TN08/17, 2008.

[7]Ningning Hong, Dissertation for doctor's degree of University of Science and Technology of China, 2014

[8] Stanislav I. Stoliarov, Natallia Safronava, Richard E. Lyon, The effect of variation in polymer properties on the rate of burning, Fire and Materials 33,257–271, 2009

[9] Gregory Linteris, Mauro Zammarano, Boris Wilthan. Absorption and reflection of infrared radiation by polymers in fire-like environments, Fire and Materials 36,537–553, 2012

[10] Jing Li, Stanislav I. Stoliarov. Measurement of kinetics and thermodynamics of the thermal degradation for noncharring polymers. Combustion and Flame 160, 1287–1297, 2013